

Federal Crop Insurance Corporation/ Risk Management Agency's Financial Statements for Fiscal Years 2019 and 2018



Federal Crop Insurance Corporation/ Risk Management Agency's Financial Statements for Fiscal Years 2019 and 2018

Audit Report 05401-0011-11

OIG audited the financial statements of FCIC/RMA for fiscal years 2019 and 2018.

OBJECTIVE

Our objectives were to determine whether (1) the financial statements present information fairly, in all material respects, and in accordance with generally accepted accounting principles; (2) internal control objectives over financial reporting were met; (3) FCIC/RMA complied with applicable laws and regulations; and (4) information was materially consistent with other sources.

REVIEWED

We conducted our audits at the RMA office in Kansas City, Missouri.

WHAT OIG FOUND

The Federal Crop Insurance Corporation/Risk Management Agency (FCIC/RMA) received an unmodified opinion from the Office of the Inspector General's audits of FCIC/RMA's financial statements. We determined that the agency's financial statements present fairly FCIC/RMA's financial position as of September 30, 2019 and 2018 in all material respects, and were prepared in accordance with accounting principles generally accepted in the United States of America. This includes the agency's net costs, changes in net position, and statements of budgetary resources and related notes to the financial statements.

Our consideration of FCIC/RMA's internal control over financial reporting identified no material weaknesses and our consideration of compliance with laws and regulations noted no instances of noncompliance.

RECOMMENDS

This report does not contain recommendations.



United States Department of Agriculture Office of Inspector General Washington, D.C. 20250



DATE: November 8, 2019

AUDIT

NUMBER: 05401-0011-11

TO: Martin Barbre

Administrator

Risk Management Agency

Margo Erny

Chief Financial Officer

Farm Production and Conservation Business Center

ATTN: Kenneth Hill

Performance, Accountability, and Risk Division Director Farm Production and Conservation Business Center

FROM: Gil H. Harden

Assistant Inspector General for Audit

SUBJECT: Federal Crop Insurance Corporation/Risk Management Agency's Financial

Statements for Fiscal Years 2019 and 2018

This report presents the results of our audits of the Federal Crop Insurance Corporation/Risk Management Agency's (FCIC/RMA) financial statements for the fiscal years ending September 30, 2019 and 2018. This report contains an unmodified opinion on the financial statements, as well as the results of our assessments of FCIC/RMA's internal control over financial reporting and compliance with laws and regulations. Your response is included in its entirety in Exhibit A.

We appreciate the courtesies and cooperation extended to us by members of your staff during our audit fieldwork and subsequent discussions. This report contains publicly available information and will be posted in its entirety to our website (http://www.usda.gov/oig) in the near future.

Table of Contents

Independent Auditor's Report	1
Report on the Financial Statements	1
Opinion on the Financial Statements	2
Emphasis of Matter	2
Other Matters	2
Report on Internal Control Over Financial Reporting	3
Report on Compliance with Laws, Regulations, Contracts, and Grant Agreements	
Abbreviations	
Exhibit A: Agency's Response	7
Exhibit B: Financial Statements	9

Independent Auditor's Report

The Board of Directors, Federal Crop Insurance Corporation

The Department of Agriculture's Office of Inspector General audited the financial statements of the Federal Crop Insurance Corporation/Risk Management Agency (FCIC/RMA) for fiscal years 2019 and 2018. We also considered FCIC/RMA's internal control over financial reporting and tested FCIC/RMA's compliance with certain provisions of applicable laws, regulations, contracts, and grant agreements that could have a direct effect on the determination of material financial statement amounts and disclosures.

Exhibit A presents FCIC/RMA's response in its entirety.

Report on the Financial Statements

We have audited the accompanying financial statements of FCIC/RMA, which are comprised of the balance sheets as of September 30, 2019 and 2018, and the related statements of net cost and changes in net position; and the combined statements of budgetary resources for the fiscal years then ended and the related notes to the financial statements (hereinafter referred to as the "financial statements"). The objective of our audits was to express an opinion on the fair presentation of these financial statements.

Management's Responsibility for the Financial Statements

Management is responsible for the preparation and fair presentation of these financial statements in accordance with accounting principles generally accepted in the United States of America (U.S.); and the design, implementation, and maintenance of internal control relevant to the preparation and fair presentation of financial statements that are free from material misstatement, whether due to fraud or error.

Auditor's Responsibility

Our responsibility is to express an opinion on these financial statements based on our audits. We conducted our audits in accordance with auditing standards generally accepted in the U.S.; the standards applicable to financial audits contained in government auditing standards, issued by the Comptroller General of the U.S.; and the Office of Management and Budget (OMB) Bulletin 19-03, *Audit Requirements for Federal Financial Statements*. Those standards and OMB Bulletin 19-03 require that we plan and perform audits to obtain reasonable assurance about whether the financial statements are free from material misstatement.

An audit involves performing procedures to obtain audit evidence about the amounts and disclosures in the financial statements. The procedures selected depend on the auditor's judgment, including the assessment of the risks of material misstatement of the financial statements, whether due to fraud or error. In making those risk assessments, the auditor considers internal control relevant to the entity's preparation and fair presentation of the financial statements in order to design audit procedures that are appropriate in the circumstances, but not for the purpose of expressing an opinion on the effectiveness of the entity's internal control. Accordingly, we express no such opinion. An audit also includes evaluating the appropriateness of accounting policies used and the reasonableness of significant accounting estimates made by management, as well as evaluating the overall presentation of the financial statements. Our audits also included performing such other procedures as we considered necessary in the circumstances.

We believe that the audit evidence we have obtained is sufficient and appropriate to provide a basis for our audit opinion.

Opinion on the Financial Statements

In our opinion, the financial statements referred to above present fairly, in all material respects, the financial position of FCIC/RMA, as of September 30, 2019 and 2018, and its net costs, changes in net position, and budgetary resources for the years then ended, in accordance with accounting principles generally accepted in the U.S.

Emphasis of Matter

FCIC/RMA's ultimate losses on insurance claims are subject to uncertainty. As a result, losses on insurance claims may differ significantly from the recorded estimate due to differences between expected and actual yields, weather patterns, commodity prices, and economic conditions. Note 8 to the financial statements, "Estimated Losses on Insurance Claims," provides specific details concerning this liability. Our opinion is not modified with respect to this matter.

Other Matters

Interactive Data

Management has elected to reference information on websites or other forms of interactive data outside the financial statements to provide additional information for the users of its financial statements. Such information is not a required part of the basic financial statements or supplementary information required by the Federal Accounting Standards Advisory Board (FASAB). The information on these websites or the other interactive data has not been subjected to any of our auditing procedures, and accordingly we do not express an opinion or provide any assurance on it.

Required Supplementary Information

Accounting principles generally accepted in the U.S. issued by the FASAB require that the required supplementary information (RSI)¹ be presented to supplement the financial statements. Although the RSI is not a part of the financial statements, FASAB considers this information to be an essential part of financial reporting for placing the financial statements in appropriate operational, economic, or historical context. We have applied certain limited procedures to the RSI in accordance with auditing standards generally accepted in the U.S., which consisted of inquiries of management about the methods of preparing the RSI and comparing the information for consistency with management's responses to our inquiries, the financial statements, and other knowledge we obtained during our audits of the financial statements. We do not express an opinion or provide any assurance on the information because the limited procedures do not provide us with sufficient evidence to express an opinion or provide any assurance.

Other Information

Our audits were conducted for the purpose of forming an opinion on the basic financial statements as a whole. The "Other Information" section is presented for the purpose of additional analysis, and is not a required part of the basic financial statements or the RSI. This information has not been subjected to the auditing procedures applied in the audits of the financial statements and, accordingly, we express no opinion and provide no assurance on it.

Other Reporting Required by Government Auditing Standards

Report on Internal Control Over Financial Reporting

In planning and performing our audit of the financial statements, we considered FCIC/RMA's internal control over financial reporting to determine the audit procedures that are appropriate in the circumstances for the purpose of expressing our opinion on the financial statements, but not for the purpose of expressing an opinion on the effectiveness of FCIC/RMA's internal control. Accordingly, we do not express an opinion on the effectiveness of FCIC/RMA's internal control. We did not test all internal controls relevant to operating objectives as broadly defined by the Federal Managers' Financial Integrity Act of 1982 (FMFIA).

Our consideration of internal control was for the limited purposes described in the preceding paragraph and was not designed to identify all deficiencies in internal control over financial reporting that might be significant deficiencies or material weaknesses, and, therefore, material weaknesses or significant deficiencies may exist that were not identified.

A deficiency in internal control exists when the design or operation of a control does not allow management or employees, in the normal course of performing their assigned functions, to prevent, or detect and correct, misstatements on a timely basis. A material weakness is a

¹ The RSI consists of the Management Discussion and Analysis and Required Supplementary Stewardship Information, which are included with the financial statements.

deficiency or a combination of deficiencies, in internal control, such that there is a reasonable possibility that a material misstatement of FCIC/RMA's financial statements will not be prevented, or detected and corrected on a timely basis. A significant deficiency is a deficiency, or combination of deficiencies, in internal control that is less severe than a material weakness, yet important enough to merit attention by those charged with governance.

OMB Bulletin 19-03 requires us to describe significant deficiencies and material weaknesses identified during our audit, and in the event that no material weaknesses were identified, to so report. We did not identify any deficiencies in internal control that were considered to be material weaknesses during our audit.

Report on Compliance with Laws, Regulations, Contracts, and Grant Agreements

As part of obtaining reasonable assurance about whether FCIC/RMA's financial statements are free of material misstatement, we performed tests of its compliance with certain provisions of applicable laws, regulations, contracts, grant agreements, and Governmentwide policy requirements, noncompliance with which could have a direct effect on the determination of material financial statement amounts and disclosure in the financial statements. However, providing an opinion on compliance with those provisions was not an objective of our audit and, accordingly, we do not express such an opinion.

We also performed tests of FCIC/RMA's compliance with certain provisions referred to in Section 803(a) of the Federal Financial Management Improvement Act of 1996 (FFMIA). Providing an opinion on compliance with FFMIA was not an objective of our engagement and, accordingly, we do not express such an opinion. The results of our tests of FFMIA disclosed no instances in which FCIC/RMA's financial management systems did not substantially comply with FFMIA.

Management's Responsibility for Internal Control and Compliance

FCIC/RMA's management is responsible for (1) evaluating the effectiveness of internal control over financial reporting based on criteria established under FMFIA, (2) providing a statement of assurance on the overall effectiveness of internal control over financial reporting, (3) ensuring FCIC/RMA's financial management systems are in substantial compliance with FFMIA requirements, and (4) ensuring compliance with other applicable laws, regulations, contracts, and grant agreements.

Auditor's Responsibilities

We are responsible for (1) obtaining a sufficient understanding of internal control over financial reporting and compliance to plan the audit, (2) testing whether FCIC/RMA's financial management systems substantially comply with FFMIA requirements referred to above, and (3) testing compliance with certain provisions of laws, regulations, contracts, and grant agreements that have a direct effect on the determination of material amounts and disclosure in the financial statements.

We did not evaluate all internal controls relevant to operating objectives as broadly established by FMFIA, such as those controls relevant to preparing statistical reports and ensuring efficient operations. We limited our internal control testing to controls over financial reporting and compliance. Because of inherent limitations, internal control over financial reporting may not prevent, or detect and correct, misstatements due to fraud or error.

We did not test compliance with all laws, regulations, contracts, and grant agreements applicable to FCIC/RMA. We limited our tests of compliance to certain provisions of laws, regulations, contracts, and grant agreements that have a direct effect on the determination of material amounts and disclosure in the financial statements that we deemed applicable to FCIC/RMA's financial statements for the fiscal year ended September 30, 2019. We caution that noncompliance may occur and not be detected by these tests.

Management's Response

Management's response to the report is presented in Exhibit A. We did not audit FCIC/RMA's response and, accordingly, we express no opinion on it.

Purpose of the Report on Internal Control Over Financial Reporting and the Report on Compliance with Laws, Regulations, Contracts, and Grant Agreements

The purpose of the "Report on Internal Control Over Financial Reporting" and the "Report on Compliance with Laws, Regulations, Contracts, and Grant Agreements" sections of this report is solely to describe the scope of our testing of internal control and compliance and the results of that testing, and not to provide an opinion on the effectiveness of FCIC/RMA's internal control or on compliance. These reports are an integral part of an audit performed in accordance with government auditing standards in considering FCIC/RMA's internal control and compliance. Accordingly, these reports are not suitable for any other purpose.

Gil H. Harden

Assistant Inspector General for Audit

Washington, D.C.

(nie 31. Narden)

November 7, 2019

Abbreviations

FASAB	Federal Accounting Standards Advisory Board
FCIC/RMA	Federal Crop Insurance Corporation/Risk Management Agency
FFMIA	Federal Financial Management Improvement Act of 1996
FMFIA	Federal Managers' Financial Integrity Act of 1982
OMB	Office of Management and Budget
RSI	Required Supplementary Information
	United States of America

FCIC/RMA's **RESPONSE TO AUDIT REPORT**



United States Department of Agriculture

Farm Production and Conservation

Risk Management Agency

1400 Independence Avenue, SW Stop 0801 Washington, DC 20250-0801

November 7, 2019

TO:

Mr. Gil H. Harden

Assistant Inspector General Office of Inspector General

FROM:

Margo E. Erny

Chief Financial Officer Risk Management Agency

Marjothy SUBJECT: FCIC/RMA's Financial Statements for Fiscal Years 2019 and 2018, Audit Report No. 05401-0011-11

RMA acknowledges receipt of the audit report.

I would like to express my appreciation for the cooperation and professionalism displayed by your staff and your contract auditors during this audit.

Please contact me at 202 720-4877 if you have any questions or would like to discuss.

USDA is an Equal Opportunity Employer and Provider

FEDERAL CROP INSURANCE CORPORATION/RISK MANAGEMENT AGENCY'S

FISCAL YEARS 2019 and 2018 FINANCIAL STATEMENTS

PREPARED BY FCIC/RMA

FEDERAL CROP INSURANCE CORPORATION/ RISK MANAGEMENT AGENCY FINANCIAL STATEMENTS FISCAL YEARS 2019 AND 2018

Management's Discussion and Analysis

Message from Martin Barbre, Administrator, Risk Management Agency

Mission of The Risk Management Agency
Serving America's agricultural producers through effective,
market-based risk management tools and solutions to
strengthen the economic stability of agricultural producers and
rural communities.



On behalf of the Risk Management Agency (RMA), it is my pleasure to present this comprehensive financial report detailing the exceptional work of the agency and its employees for the past two years. The above-stated mission of the agency is further enhanced by RMA's strategic goal of maximizing the ability of American agricultural producers to prosper by feeding and clothing the world. The objective is to provide an effective financial safety net for farmers and ranchers to sustain economically viable agricultural production and support rural jobs and economic growth.

Crop insurance is a vital part of the farm safety net. RMA manages the Federal Crop Insurance Program, which provides effective, market-based risk management tools to strengthen the economic stability of agricultural producers. RMA continued to focus efforts to raise awareness and make improvements to the Whole-Farm Revenue Protection insurance program, which is available in every county in the United States. RMA worked with Approved Insurance Providers (AIPs), agents, and stakeholder groups to respond to multiple disasters throughout the past two years.

Total liability in the program is more than \$109 billion on more than 372 million acres for crop year 2019. In October of 2018, RMA implemented Dairy Revenue Protection, which has covered over 37 billion pounds of milk, which represents about 15 percent of total milk production. This is less than one year after initial sales started. The 2018 Farm Bill recognized the importance of crop insurance by further enhancing products and available options. RMA has implemented key crop insurance provisions of the 2018 Farm Bill such as Multi-County Enterprise Units, the Dual Use Option under Annual Forage, and has provided coverage for hemp under Whole-Farm Revenue Protection. In addition, key provisions related to veteran and beginning farmers and ranchers have been implemented that make crop insurance more affordable with more robust coverage for those just starting out in agriculture.

In fiscal year 2018, RMA partnerships reached 135,789 producers and helped over 25,000 participants decide on risk management and crop insurance education topics such as Crop Insurance 101, Whole-Farm Revenue Protection, Pasture Rangeland and Forage and Livestock products, recordkeeping, irrigation/limited irrigation practices, and drought. In addition, RMA entered into 80 cooperative agreements for \$10.8 million to provide nationwide risk management and crop insurance education to producers.

During fiscal year 2019, RMA expanded its program compliance reviews to improve program integrity. In an ongoing effort to identify and reduce root causes of errors, RMA created a new reporting record which requires AIPs to specify the types of errors associated with a policy. This additional data improves RMA's analytic capabilities, creates awareness to reduce future errors, and enhances RMA's ability to evaluate AIP performance.

The Federal Crop Insurance Corporation's (FCIC) financial statements report the financial positions for both 2019 and 2018 fiscal years, net costs of operation, changes in net position, and status of budgetary resources. Financial management performance measures also accompany the financial results. These performance measures include the annual results and the strategic targets.

Thank you for your interest in RMA and FCIC. I commend the employees of the Risk Management Agency for their outstanding work and am proud to share this information with our stakeholders.



CONTENTS

Mana	agement's Discussion and Analysis (Unaudited)	1
Mi	ssion	1
Or	ganizational Structure	2
	Organizational Chart	2
	Organizational Functions	4
Pro	ograms	6
	Insurance Plans and Types	6
	Reimbursement Rates	9
	Underwriting Gain/Loss	9
	Specialty Crops	9
	Pilot Programs	.10
	Prevented Planting Supplemental Disaster Program	.10
	Published Regulations	.10
Pe	rformance Goals, Objectives and Results	.11
	Performance Goals of RMA	.11
	Crop and Insurance Statistics	.15
Fir	nancial Statement Highlights and Analysis	.19
	Assets	.19
	Liabilities	.20
	Analysis of Statement of Net Cost	.24
	Analysis of Statement of Budgetary Resources	.25
Sy	stems, Controls and Legal Compliance	.26
Finar	ncial Statements	.34
	Balance Sheets	.35
	Statements of Net Cost	.36
	Statements of Changes in Net Position	.37
	Combined Statements of Budgetary Resources	.38
No	otes to the Financial Statements	.39
	Note 1 – Summary of Significant Accounting Policies	.39
	Note 2 – Insurance Programs	.43
	Note 3 – Fund Balance with Treasury	.48
	Note 4 – Cash Held Outside Treasury	.49
	Note 5 – Accounts Receivable	.50
	Note 6 – General Property, Plant, and Equipment	.51

Note 7 – Accounts Payable	51
Note 8 – Estimated Losses on Insurance Claims	52
Note 9 – Other Liabilities	53
Note 10 – Underwriting Gain	53
Note 11 – Unearned Revenue	54
Note 12 – Liabilities Not Covered by Budgetary Resources	54
Note 13 – Commitments and Contingencies	55
Note 14 – Undelivered Orders at the End of the Period	56
Note 15 - Net Position - Statement of Changes in Net Position	56
Note 16 – Statement of Budgetary Resources	57
Note 17 – Differences between the SBR and Budget of the U.S. Government	58
Note 18 – Reconciliation of Net Costs to Net Outlays	59
Note 19 – Inter-Entity Costs	61
Required Supplementary Stewardship Information (Unaudited)	62
Other Information (Unaudited)	64
Payment Integrity	64
Fraud Reduction Report	71
Reduce the Footprint	72
Summary of Financial Statement Audit and Management Assurances	73



MANAGEMENT'S DISCUSSION AND ANALYSIS (UNAUDITED)

MISSION

Risk Management Agency's (RMA) mission is serving America's agricultural producers through effective, market-based risk management tools to strengthen the economic stability of agricultural producers and rural communities. To carry out this mission, RMA operates and manages the Federal Crop Insurance Corporation (FCIC).

FCIC provides crop insurance and risk management strategies to American producers. Private sector insurance providers, approved by FCIC, sell and service the policies. RMA develops and/or approves premium rates, administers the premium and expense subsidies, approves and supports products, and reinsures the Approved Insurance Providers (AIPs). In addition, RMA sponsors educational programs and seminars on risk management.

History & Enabling Legislation

FCIC is a wholly-owned government corporation established February 16, 1938 by the Federal Crop Insurance Act (7 U.S.C. 1501) and amended by the following:

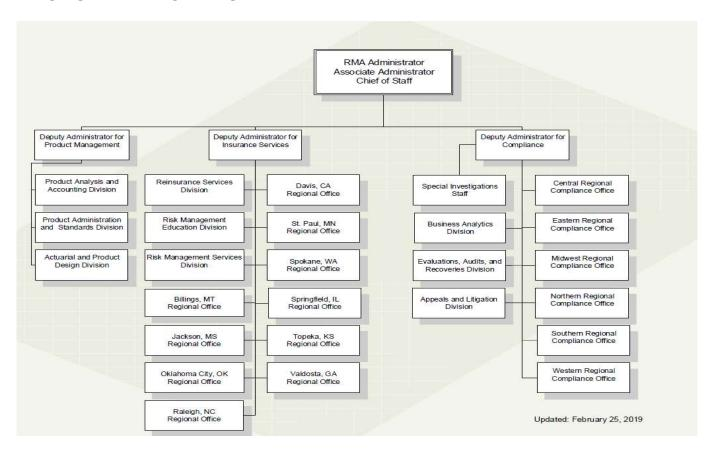
- Federal Crop Insurance Act of 1980
- Federal Crop Insurance Reform and Department of Agriculture Reauthorization Act of 1994
- Federal Agriculture Improvement and Reform Act of 1996 (established RMA)
- Agriculture Research, Extension & Education Reform Act of 1998
- Agriculture, Rural Development, Food & Drug Administration, & Related Agencies Appropriations Act of 1999
- Agriculture Risk Protection Act of 2000
- Food, Conservation, and Energy Act of 2008
- Agricultural Act of 2014
- The Agriculture Improvement Act of 2018
- Additional Supplemental Appropriations for Disaster Relief Act, 2019

The Federal Crop Insurance Act, as amended, is hereafter referred to as the Act.

ORGANIZATIONAL STRUCTURE

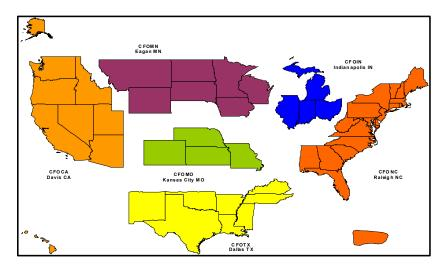
RMA employs approximately 360 people in offices around the country. Martin Barbre is the RMA Administrator and Manager of FCIC. The Agency has three divisions: Insurance Services, Product Management, and Compliance. Insurance Services is responsible for program delivery (for example, managing contracts with the companies that sell and service policies), and local program administration and support. Product Management is responsible for overseeing product development and program operations. Compliance monitors program integrity and adherence to program provisions by both producers and private insurance companies that participate in the program.

ORGANIZATIONAL CHART



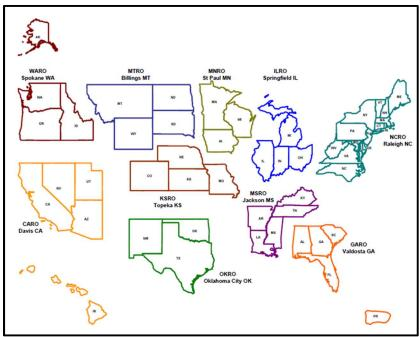
RMA Office Locations

RMA is headquartered in Washington, DC. There is a national operations office located in Kansas City, MO. In addition, there are six Compliance offices and ten Insurance Services regional offices located throughout the country, as shown in the table below.



Regional Compliance Offices locations

- Raleigh, NC
- Davis, CA
- Eagan, MN
- Indianapolis, IN
- Kansas City, MO
- Dallas, TX



Insurance Services Regional Office locations

- Raleigh, NC
- Davis, CA
- St. Paul, MN
- Springfield, IL
- Topeka, KS
- Billings, MT
- Jackson, MS
- Oklahoma City, OK
- Spokane, WA
- Valdosta, GA

ORGANIZATIONAL FUNCTIONS



Board members left to right: Michael Clemens, Rickey Bearden, Dr. Robert Johansson, Martin Barbre, Iris Saenz, John Finston, James Bardenhagen, and Kenneth Ray Sneed.

Program Administration

The Board of Directors is the decision-making body for FCIC. FCIC Board of Directors is subject to the general supervision of the Secretary of Agriculture. The Board includes three members from the United States Department of Agriculture. They are the USDA Chief Economist (Chairman); the USDA Under Secretary for Farm Production and Conservation; and the Risk Management Agency Administrator (non-voting) who serves as the Manager. In addition, there are four producers who are policyholders, one of whom grows specialty crops; an individual involved in the insurance industry; and an individual knowledgeable about reinsurance or regulation.

Office of the Administrator

The Office of the Administrator provides overall leadership and management for the agency. The Office of the Administrator promotes the agency mission to serve America's agricultural producers through effective, market-based risk management tools to strengthen the economic stability of agricultural producers and rural communities.

Product Management

Product Management designs, develops, tests, reviews, implements, and maintains the risk management strategies, programs, policies, regulations, actuarial and underwriting methodologies, and business requirements analysis needed to ensure that federally administered crop and livestock insurance products are actuarially sound and provide an effective financial safety net for America's farmers and ranchers. Product Management is also responsible for the financial oversight of AIPs as well as processing the program receipts and expenditures including AIP reimbursement and escrow funding.

Insurance Services

Insurance Services provides financial security to the agricultural community by providing effective, real-time risk management solutions and understanding of RMA programs which have been tailored to meet the needs of producers at a local level. Specifically, Insurance Services conducts program reviews, program maintenance, program evaluation, underwriting activities (rates, coverage levels, yields), stakeholder outreach, and approved insurance provider contract and performance oversight through headquarters staff and ten Regional Offices located across the United States.

Compliance

Compliance safeguards the integrity of the Federal crop insurance program through a series of reviews, evaluations, and audits of the crop insurance program. Compliance also conducts operational reviews of AIPs. Compliance is also responsible for oversight of the data-mining processes used to monitor program compliance. Compliance assists in the prosecution of criminal, civil, and administrative actions and refers cases of fraud to the Office of Inspector General as required.

Farm Production and Conservation Business Center Transition

In October 2018, RMA transferred approximately 80 positions, formerly included in the Office of the Administrator Division, to the Farm Production and Conservation (FPAC) Business Center. The FPAC Business Center is a first-of-its-kind organization at USDA, combining the talent of employees from all three FPAC agencies into specialized teams that serve employees and customers across FSA, NRCS, and RMA. The new business approach helps agencies further meet the Secretary's goal of making USDA the most effective, most efficient, and best-managed department in the federal government. FPAC Business Center is comprised of fifteen divisions which include: Civil Rights and EEO; Budget; Financial Management; Grants and Agreements; Information Solutions; Human Resources; Management Services; Acquisition and Procurement; Performance Accountability and Risk; Appeals and Litigation; Customer Experience; Homeland Security; External Affairs; Environmental Activities; and Economics and Policy Analysis.

PROGRAMS

FCIC enters into reinsurance agreements with AIPs to market and service policies. The conditions of reinsurance are defined in the Standard Reinsurance Agreements (SRA) between the companies and FCIC. Under these agreements, AIPs agree to deliver insurance products to eligible entities under certain terms and conditions.

AIPs are responsible for customer service and guarantee premium payment to FCIC. FCIC reinsures the policies and provides an administrative and operating expense reimbursement to AIPs for delivery of insurance products.

FCIC provides a subsidy for producers' premiums and funds indemnity payments to producers through escrow accounts. FCIC and AIPs share in underwriting gains or losses.

INSURANCE PLANS AND TYPES

Revenue Policies

Revenue based products protect the producers against loss of revenue due to price fluctuations and yield loss due to natural causes such as drought, excessive moisture, hail, wind, frost, insects, and disease. Types of policies included are:

- Actual Revenue History
- Pecan Revenue Assurance
- Revenue Protection
- Revenue Protection with Harvest Price Exclusion

Actual Production History & Yield Protection Policies

Actual Production History and Yield Protection Policies insure producers against yield losses due to natural causes such as drought, excessive moisture, hail, wind, frost, insects, and disease. If the harvested plus any appraised production is less than the yield insured, the producer is paid an indemnity based on the difference. Types of policies included are:

- Actual Production History
- Yield Protection

Livestock Policies

Livestock policies are designed to insure against declining market prices or declining margins. Coverage is determined using futures and options prices from commodity exchange markets. Types of policies included are:

- Dairy Revenue Protection
- Livestock Risk Protection
- Livestock Gross Margin

Area Policies

Policies in this category are based on the experience of the county rather than individual farms, these policies use: (1) Estimated county yields for insured crops as determined by National Agricultural Statistics Service (NASS); (2) Weather data collected and maintained by the National Oceanic and Atmospheric Administration's Climate Prediction Center; or (3) Weather data collected by the U.S. Geological Survey's Earth Resources Observation and Science. Types of policies included are:

- Area Yield Protection
- Area Revenue Protection
- Area Revenue Protection Harvest Price Exclusion
- Rainfall Index
- Stacked Income Protection Revenue Protection
- Stacked Income Protection Revenue Protection with Harvest Price Exclusion

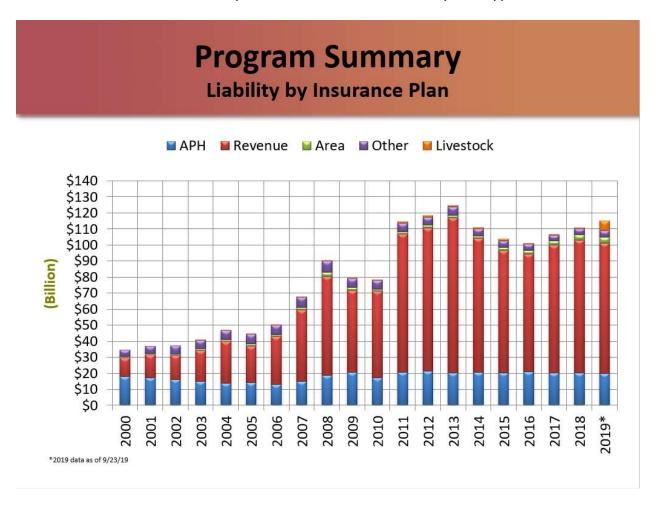
Other Policies

Policies that do not fall under other groups listed above are combined into this grouping. Examples of policies in this category are dollar amount products based on the cost of growing a crop or policies based on the producer's historical gross revenue to determine loss. Types of policies included are:

- Whole-Farm Revenue Protection
- Aquaculture Dollar Amount of Insurance
- Dollar Amount of Insurance
- Fixed Dollar Amount of Insurance
- Tree Based Dollar Amount of Insurance
- Yield Based Dollar Amount of Insurance
- Margin Protection

For more information on insurance plans visit: https://www.rma.usda.gov/policies/

The chart below shows the 20-year trend in insurance liability and types of insurance.



REIMBURSEMENT RATES

FCIC receives an appropriation to reimburse AIPs for their administrative and operating costs. Reimbursement rates are a percentage of premium. The current SRA contains a cap which is indexed for inflation for specific insurance plans and coverage levels. The 2019 reimbursement amount is \$1.5 billion. Reimbursement rates are the same for 2019 and 2018 reinsurance years. The table below lists reimbursement rates under the current SRA:

Insurance Plans	Reimbursement Rates (depending on coverage level)	
Area Risk	12.0%	
Pasture Rangeland and Forage	20.1%	
Revenue (Harvest Price Option)	18.5%	
Other Additional Coverage	21.9%	
Catastrophic Coverage	6.0%	

UNDERWRITING GAIN/LOSS

In addition to reimbursement of administrative and operating expenses, FCIC and AIPs enter into agreements on sharing of gains and losses. Under these agreements, FCIC assumes a portion of the loss risk on Federal crop insurance policies. The agreements are adjusted annually as part of the AIPs plan of operations. A plan of operations is submitted to RMA and approved prior to the beginning of the reinsurance year. In the plan of operations, AIPs elect methodologies to share risk with FCIC. The plan of operations becomes an appendix to the SRA for each reinsurance year (July 1 through June 30).

SPECIALTY CROPS

Under the Act, FCIC reports to Congress on the progress and expected timetable for expanding crop insurance coverage to new and specialty crops. The Specialty Crop reports serve as a useful way to obtain a quick overview of processes and timelines RMA follows to make new and specialty crop insurance products available to producers. The latest report (available at https://www.rma.usda.gov/About-RMA/Laws-and-Regulations-Archive) highlights several pilot programs and privately developed products developed under section 508(h) of the Act.

PILOT PROGRAMS

The Act defines the process by which RMA develops and maintains pilot programs and allows privately developed products to be submitted to FCIC under section 508(h). Private submitters may submit a Concept Proposal for FCIC Board approval. A portion of expected research and development funds may be advanced to create new insurance products. Private submitters may also develop new policies at their own expense and submit these products to FCIC. For FCIC Board approved products, the private submitters may request reimbursement of research and development from FCIC.

PREVENTED PLANTING SUPPLEMENTAL DISASTER PROGRAM

The Prevented Planting Supplemental Disaster Payments Program was authorized by the Additional Supplemental Appropriations for Disaster Relief Act, 2019 (Disaster Relief Act; P.L. 116-20, June 6, 2019). The law provides supplemental appropriations for multiple USDA programs related to recent natural disasters occurring in calendar years 2018 and 2019 under such terms and conditions as determined by the Secretary. The Secretary assigned RMA to oversee the program. Producers participating in Federal crop insurance who received an indemnity payment for reinsurance year 2019 for prevented planting related to excess moisture/precipitation/rain, flood, cold wet weather, storm surge, tornado, volcanic eruption, hurricane/tropical depression, and cyclone and meet certain eligibility requirements will receive a supplemental payment calculated based on all qualified prevented planting payments received for insured crops. The values used for the factors will be 15 percent for those producers with revenue protection except those who select the harvest price exclusion option and 10 percent for those producers who do not have revenue protection. Of the \$2.305 billion apportioned to the Office of the Secretary in fiscal year 2019, \$540 million was assigned to RMA for the Prevented Planting Supplemental Relief Program.

PUBLISHED REGULATIONS

RMA periodically updates its regulations by publishing proposed, interim, and final rules in the Federal Register. RMA seeks public comment on proposed revisions. Revisions made to regulations improve risk management products available for producers and/or clarify such regulations. During fiscal year 2019, RMA published 4 final rules, 3 notices, and 1 withdrawal. Published regulations can be found on the Federal Register's website at https://www.federalregister.gov.

PERFORMANCE GOALS, OBJECTIVES AND RESULTS

PERFORMANCE GOALS OF RMA

In 2018, USDA published its Strategic Plan as an agency-wide USDA Strategic Plan. The following section refers to the USDA Strategic Plan sections (Goals and Objectives) that apply to RMA and the FCIC Program. The Strategic Plan has seven goals with accompanying strategies and performance measures. Strategic Goal 2 and Objective 2.1 refer directly to the FCIC program.

Strategic Goal 2: Maximize the Ability of American Agricultural Producers to Prosper by Feeding and Clothing the World.

Objective 2.1: Provide an Effective Financial Safety Net for Farmers and Ranchers to Sustain Economically Viable Agricultural Production and Support Rural Jobs and Economic Growth.

A strong and prosperous agricultural sector is essential to the well-being of the U.S. economy. America's farmers and ranchers ensure a reliable food supply, support job growth, and promote economic development. To maintain a competitive agricultural sector, RMA will support farmers and ranchers' ability to start and maintain profitable businesses as well as offer financial support to producers affected by natural disasters.

RMA is committed to providing an effective safety net to more than 2 million agricultural producers who provide food and fiber to more than 320 million Americans and millions more around the globe. RMA works to strengthen the economic viability of the agricultural sector by providing eligible producers with risk management tools. FCIC programs help farmers and ranchers manage financial risks associated with commodity price fluctuations and recover from unpredictable weather events.

Federal crop insurance keeps many of our Nation's agricultural producers in business when adverse weather, pests, or low commodity prices cause financial hardships. Risks to these programs include ensuring the actuarial soundness of insurance policies (particularly after high loss years), reducing improper payments, and maintaining the reputation of Federal crop insurance as the primary Federal financial safety net provided to farmers and ranchers. Other risks include changing market conditions (such as periods of steep price declines) and widespread or prolonged natural disasters. RMA manages these and other risks through ongoing reviews of actuarial data, analyzing weather and climate information, data mining for anomalies, and overseeing the private sector insurance companies who sell and service the insurance policies to farmers to ensure that they meet financial and operational standards required to participate in the program.

STRATEGIES

Provide a farm safety net that helps American farmers weather times of economic stress without distorting markets. RMA provides programs and services that support the economic stability of American farmers and ranchers. RMA works to ensure that the American agriculture industry is competitive by providing farmers and ranchers with financial capital, risk management assistance through the Federal crop insurance program, and financial and other support in times of economic distress or disaster.

RMA's goal to increase the availability and effectiveness of the program is achieved by:

- Ensuring American agricultural producers are better protected against the inherent risks of weather and price fluctuations,
- Enhancing rural communities' income through indemnity payments to local producers who suffer insured losses, and
- Ensuring American taxpayers' confidence in an actuarially sound insurance program.

RMA's primary performance measure under this goal, as shown in the following table, is the annual normalized value of risk protection provided to agricultural producers through the Federal crop insurance program. By "normalizing" or adjusting the actual value of risk by parameters that smooth out the volatility of crop prices, the value of risk protection provided to producers through the years is shown.

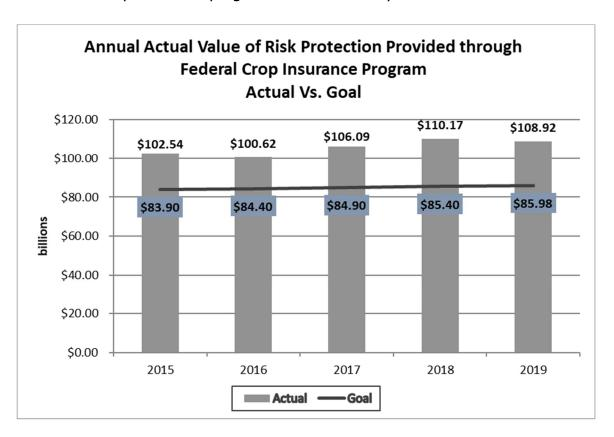
	Baseline 2012	2018 Actual	2019 Actual	2019 Target
Annual normalized value of risk protection	\$62.1 billion	\$81.7 billion	\$78.2 billion	\$77.3 billion

Additional activities that contribute to the goal of increased availability and effectiveness of the Federal crop insurance program are shown below.

- RMA revised the rules for assigned yields to make the process simpler and more farmer friendly. Assigned yields are used when a producer does not have records to substantiate their production. The change allows these yields to only apply to the unit in question, not the whole policy. RMA implemented a new provision that allows producers to purchase two different insurance policies for crops that can be grazed and mechanically harvested on the same acres during the same growing season. Now producers can purchase an Annual Forage policy and a Small Grains policy and retain the indemnities paid under both policies. In addition, updates were made to the methodology for county base values to improve program integrity by better aligning values to actual prices received by producers.
- RMA Implemented the new definition for Veteran Farmer or Rancher that gives
 the same benefit for Veterans as beginning farmers or ranchers. These benefits
 include: exemption from paying the administrative fee; an additional 10
 percentage points of premium subsidy; the use of another person's production
 history for the specific acreage transferred to you, if you were previously
 involved in the decision making or physical activities to produce the crop; and an
 increase in the substitute Yield Adjustment from 60 to 80 percent of the
 applicable T-Yield.
- RMA revised Enterprise Units such that producers can combine acres in multiple counties for a single Enterprise Unit.
- RMA implemented a new policy covering caneberries.



The chart below demonstrates that RMA met its goal to increase the value of risk protection for farmers and ranchers across the United States. It shows actual values of the Federal crop insurance program for the last five years.



CROP AND INSURANCE STATISTICS

Three types of years are referred to in this financial report. The financial statements are for fiscal years, which run from October 1 to September 30. Crop year refers to the year in which a crop is harvested. Reinsurance year is based on the yearly reinsurance agreements with AIPs and runs from July 1 to June 30. Statistics are maintained for policies, farmer-paid premium, premium subsidy, total premium, indemnities, loss ratio, and insurance protection on a crop year basis. General ledger transactions include reinsurance year attributes. Multiple reinsurance years are active during each fiscal year.

Federal crop insurance program statistics are shown below. The indemnities and loss ratios for 2019 are estimated as they are not known at the time the financial statements are prepared.

Program Information Comparison	Crop Year 2019 (Estimated)	Crop Year 2018 (Actual)
Number of Policies	1.10 million	1.11 million
Producer Paid Premium	\$3.79 billion	\$3.63 billion
Premium Subsidies	\$6.38 billion	\$6.27 billion
Total Premium	\$10.17 billion	\$9.90 billion
Indemnities	\$9.27 billion	\$7.22 billion
Loss Ratio	91%	73%
Insurance Protection	\$108.92 billion	\$110.17 billion

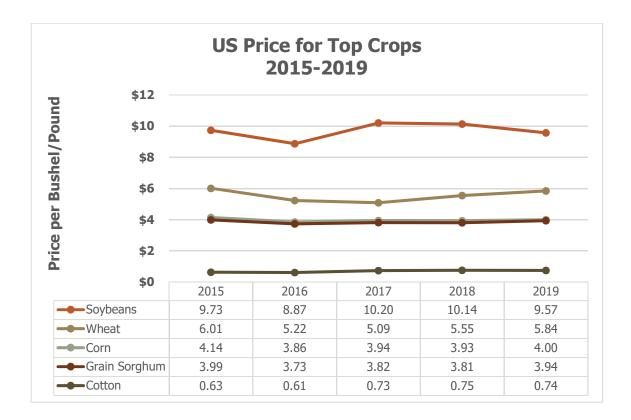
FCIC insures 124 types of commodities under the Standard and Livestock Reinsurance Agreements for crop year 2019. The top commodities in volume are listed below, with the remaining commodities (pasture, rangeland, forage; apples; almonds; potatoes; beans, milk, etc...) grouped together as All Other. The chart below illustrates premiums on the top five commodities representing 77% of total premium in crop year 2019 and 78% of total premium in crop year 2018.

Commodity	Crop Year 2019* (billions)	Crop Year 2018 (billions)
Corn	\$3,757	\$3,161
Soybean	\$1,858	\$2,244
Wheat	\$1,099	\$998
Cotton	\$954	\$1,137
Sorghum	\$158	\$155
All Other	\$2,398	\$2,226
Total	\$10,224	\$9,921

^{*}Approximately 99% of all Premium is known at Sept. 30th, but the total premium will not be known until the next fiscal year.

As noted on the chart above total premiums have increased. The projected crop prices remained relatively stable between 2018 and 2019 at acreage reporting dates. Below is the RMA's projected price data for top crops as of acreage reporting dates. The projected prices are different than the final harvest price which is used to calculate indemnities.





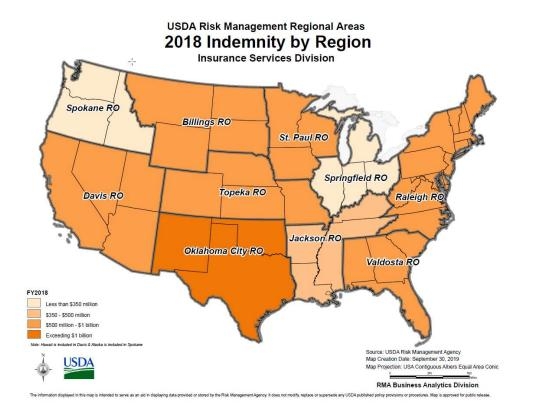
Losses (2018 and 2017 Cause of Loss, Indemnity by Region)

FCIC/RMA issues the annual financial report based on a fiscal year ending September 30. The growing season for the crops that constitute most of FCIC's book of business does not end until October or November. As a result, the majority of losses for a given crop year are paid out in the following fiscal year.

In crop year 2018, the overall loss ratio was .73 compared to a loss ratio of .53 in crop year 2017. In both 2018 and 2017, the top factor for losses was drought.

- In crop year 2018, the top causes of loss were: drought in the Midwest, Northern and Southern Plains; excess moisture primarily in the Eastern Regions, Midwest, Southwest, and Southern region; hurricanes in the Southeast; and hail in the Midwest and Northern Plains.
- In crop year 2017, the top causes of loss were: drought in the Midwest, Northern and Southern Plains; excess moisture primarily in the Midwest, Southwest, and Southern region; and hail in the Midwest; and the Northern and Southern Plains.

The following maps show the indemnities reported by region for crop year 2018 and 2017 (primarily paid in fiscal years 2019 and 2018, respectively).



USDA Risk Management Regional Areas 2017 Indemnity by Region Insurance Services Division Spokane RO Billings RO St Paul RO Springfield RO Topeka RO Davis RO Raleigh R Jackson RO Oklahoma City RO Valdosta RO \$350 - \$500 million \$500 million - \$1 billion Exceeding \$1 billion Source: USDA Risk Management Agency
Map Creation Date: September 30, 2019
Map Projection: USA Contiguous Albers Equal Area Conic **USDA** RMA Business Analytics Division

FINANCIAL STATEMENT HIGHLIGHTS AND ANALYSIS

ASSETS

Funding

RMA maintains three separate funds: The Insurance Fund, Salaries and Expenses (S&E) Fund, and Disaster Relief Fund. The financial statements present all three funds. The Insurance Fund is used to pay for the crop and livestock insurance programs. The funding for the insurance fund is mandatory funding with "such sums as necessary" to carry out the program. The S&E Fund is used to pay RMA's salaries and administrative expenses. The funding for the S&E Fund is an annual appropriation set by Congress. The Disaster Relief Fund, established in FY2019, provides funding for expenses related to recent natural disasters including losses of crops prevented from planting in 2019.

Assets

Fiscal Year 2019 – Assets (millions)				
Fund Balance with Treasury (Note 3)	\$ 4,922			
Cash Held Outside of Treasury (Note 4)	\$ 390			
Accounts Receivable, Net (Note 5)	\$ 2,846			
General Property, Plant and Equipment (Note 6)	\$ 13			

The majority of the assets are Fund Balance with Treasury (FBWT), Cash Held Outside of Treasury (CHOT), and Accounts Receivable (AR). At the end of each fiscal year, RMA returns FCIC unobligated funds excluding the balances for Capital Stock, Paid-in Capital, and the Contingency Fund to the U.S Treasury. In 2019, RMA returned \$5.1 billion compared to the \$5.5 billion returned in 2018. In 2019, the FBWT includes \$540 million in Disaster Relief funds.

FBWT is a cash-like account which represents funds available which have not been disbursed and CHOT consists of amounts funded into escrow accounts for which AIP's indemnity payments have not yet cleared. Together, these two accounts make up the cash held by FCIC.

AR with the public represents premiums from AIPs due to FCIC for crop insurance written by AIPs and reinsured by FCIC. AIPs are responsible for collecting the premium from the producer and paying FCIC, whether or not the premium has been collected from the producer. Premiums are collected at the end of the growing season. As a result, significant amounts of premium are due in the fall, around the end of the fiscal

year. In fiscal year 2019, there was widespread severe flooding and excess moisture conditions in many parts of the nation, causing catastrophic damages to crops. In order to provide relief, RMA deferred collection of any unpaid producer premium, without interest, by two months. The total amount of deferred collections was approximately \$2.5 billion.

LIABILITIES

Liabilities

The majority of FCIC/RMA liabilities are estimated. The following table summarizes FCIC/RMA liabilities.

Fiscal Year 2019 - Liabilities (millions)					
Estimated Losses on Insurance Claims (Note 8)	\$	4,923			
Underwriting Gain (Note 10)	\$	3,270			
Accounts Payable (Note 7)	\$	1,523			
Unearned Revenue (Note 11)	\$	674			
Disaster Relief	\$	501			
Federal Employee Benefits	\$	2			
Intragovernmental Other Liabilities	\$	2			
Other Liabilities (Note 9)	\$	13			

Estimated Losses on Insurance Claims

The Estimated Losses on Insurance Claims make up most liabilities. Estimated losses were calculated based on Statement of Federal Financial Accounting Standards (SFFAS) 51, Insurance Program. The Liability for Unpaid Insurance Claims and Liability for Losses on Remaining Coverage make up the Estimated Losses on Insurance Claims. The claims Incurred but Not Reported (IBNR), the claims reported and not paid, and changes in CHOT make up the Unpaid Insurance Claims. The Liability for Losses on Remaining coverage as of the end of the reporting period represents the estimated amounts to be paid to settle claims for the remaining open arrangement period in excess of related unearned premiums as of the end of the reporting period.

Estimating Losses

FCIC establishes premium to attain an expected long-term loss ratio of 1.0. The premium cost for policies is determined by evaluating loss experience in the program by county, crop, and pricing to equal projected losses over the long term. Losses are divided into premium to arrive at a loss ratio. A loss ratio of less than 1.0 means there are less losses than premium, which includes producer paid premium and premium subsidy. A loss ratio greater than 1.0 means the losses are greater than premium. For the Federal crop insurance program, loss ratios are measured periodically in relation to reinsurance year which runs from July 1 through June 30. The eventual total loss ratio depends on many variables including weather patterns and commodity prices. A projection of total indemnities is made at the end of each fiscal year based on current conditions. Total indemnities will not be known until several months after the end of the fiscal year; therefore, the financial statements are based on a projection.

Uncertainty in Estimating Losses

Estimated losses are calculated as of September 30, 2019. RMA's process for projecting losses is based on the September NASS report which was released on September 12.

There are a variety of additional risk factors that expose FCIC's liability estimates to uncertainty. The growing season for crops that constitute most of FCIC's book of business does not end until October or November. As of September 30, most crop insurance claims that will eventually be attributed to the current reinsurance year have not yet been submitted. A projection of total indemnities is made at the end of each fiscal year based on current conditions. Late season weather conditions and price changes in commodities can significantly impact actual losses. When actual losses are realized, upward or downward adjustments are made and reflected in financial statements of subsequent years.

The table below shows most losses attributed to reinsurance year 2018 were reported and paid in next fiscal year, 2019. That is typical for most years. In Reinsurance Year 2019, there was widespread severe flooding and excess moisture conditions in many parts of the nation, causing catastrophic damages to crops. This resulted in more Reinsurance Year 2019 loss claims reported and paid in the current year.

Reinsurance Year	2019 (est.) (millions)		 18 ions)
Losses Claimed and Paid in Current Fiscal Year	\$	4,262	\$ 2,088
Losses Paid in Subsequent Fiscal Years		4,521	4,910
Total Losses	\$	8,783	\$ 6,998

Although FCIC uses an actuarial model to project overall losses, the model is subject to a high level of uncertainty. In the last 10 years, the difference between the actual and estimated loss ratio has exceeded 10 points 90% of the time (9 of 10 years). The relatively high variance of this estimate reflects the large degree of uncertainty inherent in predicting losses before the end of the reinsurance year. Actual loss ratios in the last 10 years have varied from a low of 42% to a high of 157%. The average actual loss ratio for the past ten years was 79%.

The following table is updated as of the end of September 2019 and summarizes premiums and losses by crop year for policies under the Standard Reinsurance Agreement.

Summary of Premium and Losses by Crop Year						
A	Actual (millions)			Loss Ratio (Percentage)		
Crop Year	Premiums (\$)	Losses (\$)	Actual	Projected	Difference	
2009	8,951	5,222	58%	66%	8%	
2010	7,595	4,254	56%	41%	(15%)	
2011	11,972	10,869	91%	112%	21%	
2012	11,117	17,451	157%	185%	28%	
2013	11,808	12,085	102%	76%	(26%)	
2014	10,073	9,136	91%	74%	(17%)	
2015	9,767	6,315	65%	84%	19%	
2016	9,328	3,911	42%	66%	24%	
2017*	10,072	5,425	54%	99%	45%	
2018	9,897	7,222	73%	85%	12%	
2019 EST	10,168	9,274		91%		

^{*}Projected loss ratio was adjusted to account for multiple hurricanes in September

Underwriting Gain

Underwriting gain is the AIP portion of earnings on the insurance book of business. A periodic settlement, as stipulated in the SRA, is calculated where the results of business written by AIPs are determined and an experience-rated gain or loss on business ceded from AIPs is computed. The timing of payment to AIPs for reinsurance gains is stipulated by the SRA. Payments to AIPs for net gain is disbursed in the second fiscal year following the reinsurance year.

Accounts Payable

Accounts Payable includes amounts due to AIPs for reimbursement of administrative and operating expenses associated with the delivery of the Federal crop insurance program. The program's administrative and operating reimbursement has averaged

\$1.4 billion over the past 10 years. There is a cap stipulated in the SRA that limits administrative and operating reimbursement on most policies.

Unearned Revenue

Premium revenue is comprised of producer paid premium. Producer paid premium is recognized as earned proportionately over each crop's growing season. The portion of producer paid premium not recognized at the end of the fiscal year is classified as Unearned Revenue in the balance sheet.

Prevented Planting Supplemental Disaster Relief Program

In fiscal year 2019, the Prevented Planting Supplemental Disaster Relief Program (Disaster Relief) incurred a liability of \$501 million.

Other Liabilities

In fiscal year 2019, Other Liabilities (Note 9) include Intragovernmental of \$2 million, and Other Liabilities with the Public of \$13 million.



ANALYSIS OF STATEMENT OF NET COST

The following table presents the results of net cost of operations for each fiscal year.

Statement of Net Costs						
Cost	Fiscal Year 2019 (millions)	Fiscal Year 2018 (millions)				
FCIC Program Costs						
Total Intragovernmental Costs	\$ 51	\$ 83				
Indemnities	7,828	4,232				
Program Delivery Costs	1,564	1,530				
Other Program Costs	74	71				
Total Costs	\$ 9,517	\$ 5,916				
Less:						
Premium Revenue	3,786	3,670				
Net (Gain)/Loss on Business Ceded from AIPs	(1,647)	(3,264)				
Other Revenue	46	46				
Total Revenue	\$ 2,185	\$ 452				
Net Cost of Operations FCIC	\$ 7,332	\$ 5,464				
Disaster Relief Program Costs						
Gross Costs with the Public	\$ 501	\$ -				
Net Cost of Operations Disaster Relief	\$ 501	\$ -				
Total Cross Cost	ф 10 010	¢ F.016				
Total Gross Cost	\$ 10,018	\$ 5,916				
Less Total Earned Revenue	(2,185)	(452)				
Total Net Cost of Operations	\$ 7,833	\$ 5,464				

FCIC's Net Cost of Operations increased \$1.87 billion from fiscal year 2018 to fiscal year 2019. The changes in Indemnities and Net Gain on Business Ceded to AIPs are the two components impacting the variance in Net Cost of Operations. The widespread excess moisture and flooding is a major factor contributing to the increase in Indemnities in

fiscal year 2019. In addition, the change in estimated losses versus actual losses resulted in lower Indemnity expense in both fiscal years with a greater impact in fiscal year 2018.

The Net Gain on Business Ceded to AIP's was \$1.62 billion more in fiscal year 2018 than fiscal year 2019. The lower loss ratio results in a higher Net Gain on Business Ceded to AIPs. The adjustment of previous year projected losses contributed to the higher amount of Net Loss on Business Ceded to AIPs in fiscal year 2018.

The Disaster Relief was a new program in fiscal year 2019 and resulted in a \$501 million increase in total cost.

ANALYSIS OF STATEMENT OF BUDGETARY RESOURCES

The following table presents the components of the Statement of Budgetary Resources for each fiscal year.

Statement of Budgetary Resources					
Resource	Fiscal Year 2019 (millions)	Fiscal Year 2018 (millions)			
Budgetary Resources	\$ 14,255	\$ 10,897			
New Obligations	\$ 13,627	\$ 10,315			
Net Outlays	\$ 11,995	\$ 6,525			

Overall, FCIC had \$3.3 billion more in budgetary resources in fiscal year 2019. The budgetary resources are comprised of appropriations, collections from the public, and excess funds returned to Treasury. In fiscal year 2019, FCIC/RMA requested \$4.9 billion more in appropriations due to higher losses paid in the fiscal year. In fiscal year 2019, RMA deferred collection of unpaid producer premium, without interest, by two months in order to provide relief to the producers who endured widespread severe flooding and excess moisture conditions in many parts of the nation, causing catastrophic damages to crops. The amount deferred was \$2.5 billion.

The \$3.3 billion increase in obligations was primarily due to higher losses and the implementation of the Prevented Planting Supplemental Relief program. Included in new obligations was \$501 million for the Prevented Planting Supplemental Relief Program.

The deferment of collections, along with more than \$3 billion increase in outlays in fiscal year 2019, resulted in fiscal year 2019 Net Outlays to be higher than in fiscal year 2018 by \$5.47 billion.

SYSTEMS, CONTROLS AND LEGAL COMPLIANCE

MANAGEMENT ASSURANCES

Federal Manager's Financial Integrity Act (FMFIA) Assurance

Management is responsible for establishing and maintaining effective internal controls to ensure the effectiveness of operations, reliability of reporting, compliance with applicable laws and regulations, and safeguarding of assets. Management conducted its assessment of internal controls and financial systems pursuant to Sections 2 and 4 of FMFIA. Based on the results of this evaluation, RMA can provide an unmodified statement of assurance that its internal control over the effectiveness and efficiency of operations and compliance with laws and regulations, as of September 30, 2019 and 2018, was operating effectively with the exception of one material weakness found in the internal controls over financial reporting, as it relates to the estimated losses on insurance claims calculation for fiscal year 2018. The material weakness was remediated in fiscal year 2019.

Federal Financial Management Improvement Act (FFMIA) Assurance

Management has evaluated its financial management systems under FFMIA for the period ended September 30, 2019. Based on the result of our evaluation, the Agency is in substantial compliance with the FFMIA for the following sections:

- 1. Federal Financial Management System Requirements;
- 2. Applicable Federal Accounting Standards; and
- 3. United States Standard General Ledger at the Transaction Level

Assurance for Internal Control over Financial Reporting

In addition, management conducted its assessment of the effectiveness of internal control over financial reporting, which includes safeguarding assets and compliance with applicable laws and regulations, in accordance with the requirements of the Office of Management and Budget's (OMB), Circular A-123, Management's Responsibility for Enterprise Risk Management and Internal Control. Based on the results of this evaluation, FCIC can provide reasonable assurance that its internal control over financial reporting as of June 30, 2019 and 2018 was operating effectively and no material weaknesses were found in the design or operation of internal control over financial reporting.

Compliance with Laws and Regulations

No non-compliance with laws and regulations was noted.

The Digital Accountability and Transparency Act (DATA Act) was enacted on May 9, 2014. The DATA Act amends the Federal Funding Accountability and Transparency Act of 2006 (FFATA) and requires reporting of all Federal Funds and Financial Assistance and Procurement transactions to a public website. FFATA requires reporting of obligations and award-related information for all Federal financial assistance and procurement awards. The DATA Act expands upon FFATA by adding U.S. Department of the Treasury (Treasury) account level reporting; this includes reporting all Treasury Account Symbols that fund each award and contract transaction, budget authority, program activity, outlays, and budget object classes, among other data elements. The DATA Act also requires the Federal Government to collectively standardize the data elements that will be reportable under the DATA Act.

The Agency is currently reporting under the requirements for DATA Act and continues to work closely with USDA OCFO Financial Management Services to ensure the information meets all the standards and formats required.



The following is the fiscal year 2019 FMFIA and FFMIA Assurance Statement.



TO: Lynn Moaney

Deputy Chief Financial Officer

Farm Production THROUGH: Bill Northey

Under Secretary, Farm Production and Conservation

and Conservation Risk Management

United States

Department of Agriculture

Agency FROM: Martin R. Barbre Outcasing agence by MARTIN BARBRE Outce: 2019-08-14 12:157:39 -0-400

1400 Independence Administrator, Risk Management Agency

Ave, SW
Stop 0801
Washington, DC

Margo E. Erny

MARGO ERNY
Digitally signed by MARGO ERNY
Date: 2019.08.14 10:15:38-0400'

Chief Financial Officer, Farm Production and Conservation

SUBJECT: FY 2019 Certification Statement – as of June 30, 2019

This memorandum provides the Risk Management Agency (RMA) assertions to support the Secretary's annual assurances for the *United States Department of Agriculture Fiscal Year (FY) 2019 Agency Financial Report.* The assertions included in this statement cover the Agency's assessment of:

- Effectiveness of Internal Control over Operations (Federal Managers' Financial Integrity Act (FMFIA)-Section 2);
- Effectiveness of Internal Control over Reporting (FMFIA-Section 2);
- Compliance with Laws and Regulations;
- Conformance with Federal Financial Management System Requirements (FMFIA-Section 4); and
- Compliance with Section 803(a) of the Federal Financial Management Improvement Act (FFMIA).

RMA managers have assessed the effectiveness of operations based on the following management control reviews completed during FY 2019. RMA Compliance Staff conducts improper payment reviews of policy and claims submitted by the approved insurance providers who are our partners in the Federal Crop Insurance Program. The Compliance Staff also utilizes data mining to identify anomalies which are reviewed. The RMA Financial Oversight Review staff conducts financial reviews on the approved insurance providers. Business processes and general computer controls related to financial reporting were evaluated through OMB Circular A-123, Appendix A reviews, and improper payment testing was performed for those programs

Controls based on each of the Green Book's Components and Principles of internal control. The assessment revealed deficiencies within certain principles, however, the overall system of internal control is designed, implemented and operating effectively in an integrated manner. As part of its efforts to ensure an effective control environment, RMA reminds managers annually that they are responsible for developing and maintaining effective internal controls. Agency senior leadership also submits an annual certification identifying any internal control weaknesses or instances of non-compliance with laws and regulations. As a result of these activities, RMA is making the following assertions.

A. Federal Managers' Financial Integrity Act (FMFIA) Assertions

- I. Internal Control over Operations (FMFIA-Section 2)
 - Management is responsible for developing and maintaining internal control to ensure the effectiveness of operations, reliability of reporting, compliance with applicable laws and regulations, and the safeguarding of assets
 - b. Internal control encompasses accounting and administrative controls. Such controls include program, operational and administrative areas.
 - c. Management has conducted its annual evaluations of internal control pursuant to Section 2, for the period ended June 30, 2019.
 - d. Based on the results of the evaluations, RMA provides an unmodified statement of assurance that internal controls are operating effectively over operations.
 - No new material weaknesses, no new significant deficiencies, and no new control deficiencies were identified during FY 2019.
- II. Internal Control over Reporting (FMFIA Section 2), Assertions in this section are specific to Internal Control over External Financial Reporting for FY 2019.
 - a. RMA assessed the effectiveness of internal control over external financial reporting as of June 30, 2019. The assessment followed USDA guidance, Office of Management and Budget Circular A-123, Appendix A (revised) and best practices established by the Department.
 - b. The assessment included risk assessments, process descriptions, documentation of key controls, an assessment of the design of key controls, tests of operating effectiveness of properly designed controls, summary of deficiencies, and the development of corrective action plans for control deficiencies. Key controls in the following processes were tested:
 - 1. Budgetary Authority
 - 2. Fund Balance with Treasury
 - 3. Other Monetary Assets or Cash Held Outside Treasury
 - 4. Unliquidated Obligations
 - 5. Daily Escrow Processing
 - 6. Insurance Monthly Settlement Report
 - 7. Period End Reporting
 - 8. Significant Management Estimates

- 1. Disbursements Outside FMMI
- 2. Disbursements Inside FMMI
- b. Management recognizes its responsibility for monitoring and correcting control deficiencies assessed as outside of its risk tolerance.
- c. Management further certifies that there have been no changes in the operation of controls tested from the sample selection date through June 30, 2019.
- d. Based on the results of RMA's internal evaluation and the prior year evaluation of RMA's external auditors, RMA provides a modified statement of assurance that internal controls over external financial reporting are operating effectively.
- e. Based on the results of the evaluations, management confirmed that one material weakness related to Internal Controls Over Estimating Losses on Insurance Claims identified by the external auditors in the prior year still exists. However, the audit recommendations have been completed and were closed on July 31, 2019.
- f. Deficiencies are identified in the Summary of Reportable Deficiencies chart
- B. Compliance with Laws and Regulations (FMFIA-Section 2)
 - a. Anti-Deficiency Act
 - Management has not entered into contracts that exceed the enacted appropriations for the year or purchased services and/or merchandise before appropriations are enacted.
 - ii. RMA has maintained compliance with all provisions of law that are associated with the Anti-Deficiency Act.
 - b. Improper Payments Elimination and Recovery Act of 2010, as amended
 - Management has reviewed all applicable programs and activities to identify any area that may be susceptible to significant improper payments.
 - ii. RMA has maintained compliance with all provisions of law that are associated with the Improper Payments Elimination and Recovery Act of 2010, as amended.
 - c. Supplemental Appropriations for Disaster Relief Requirements, 2017/ Additional Supplemental Appropriations for Disaster Relief Act of 2017/Further Additional Supplemental Appropriations for Disaster Relief Requirements Act, 2018
 - i. These acts are not applicable to RMA.
 - d. Data Act Reporting for USAspending.gov
 - The RMA provides assurance that data integrity processes and controls align with OMB Circular A-123 and are in place for all reported data with the exceptions noted below. This includes

- agency financial systems, award management systems, and procurement data reported to the Federal Procurement Data System Next Generation (FPDS-NG).
- RMA employs manual processes for gathering information required for DATA Act reporting. As a result, some data is reported late and some obligations with FAIN or PIID errors may not be reported.

b. Government Charge Card Abuse Prevention Act

- i. The Farm Production and Conservation (FPAC) Business Center issues and is responsible for establishing appropriate policies for government charge cards and monitoring associated controls. In FY 2019, charge cards were not tested but business process narratives were updated to document the process and key internal controls. Internal controls will be tested in FY 2020.
- RMA has not identified significant deficiencies associated with internal controls for purchase card or travel card (i.e., centrally billed accounts and individually billed accounts).

c. Fraud Reduction and Data Analytics Act

- i. Agencies are responsible for establishing and implementing controls that will aid in the detection and prevention of fraud. RMA utilizes data mining to evaluate certain scenarios associated with loss experience anomalies. In addition, RMA has developed policies and procedures to identify fraud risks such as compliance reviews and hotlines. The FPAC Business Center performed a review of FPAC financial and administrative controls as they relate to fraud for RMA. Fraud risk assessments were conducted on purchase cards, travel cards, grants and agreements, contracts and human resources. Based on the fraud risk assessments conducted, management has and is currently implementing policies and procedures to help detect and prevent fraud.
- ii. Management has established financial and administrative controls to identify and assess fraud risks and have designed and implemented control activities to prevent, detect and respond to fraud, including improper payments.
- iii. Management has implemented the fraud risk principle in the Government Accountability Office (GAO), Standards for Internal Control in the Federal Government, dated September 2014, and Office of Management and Budget (OMB) Circular A-123 with respect to the leading practices for managing fraud risk.
- iv. Management has processes in place to identify risks and vulnerabilities to fraud, including payroll, grants, contracts, and government charge cards, as applicable.
- v. Management has established strategies, policies and procedures, and other controls to aid in detecting and preventing fraud as part

of RMA's internal control activities. This is evidenced by RMA's low improper payment rate.

A. Conformance with Federal Financial Management System Requirements (FMFIA - Section 4)

- a. RMA management evaluated its financial management systems under FMFIA (section 4) for the period ended June 30, 2019.
- RMA's information systems conform to financial management system requirements.
- There are no new non-conformances and no consolidated nonconformances.
- d. There is one outstanding Plan of Action and Milestones that has been entered into the Cyber Security Assessment and Management (CSAM) system. It has been identified on the Summary of Reportable Deficiencies chart.
- B. Compliance with Section 803 (a) of the Federal Financial Management Improvement Act (FFMIA)
 - a. RMA management evaluated its financial management systems under FFMIA for the period ended June 30, 2019. RMA is relying on the assertions of USDA's Acting Associate Chief Financial Officer for Financial Systems regarding the Financial Management Modernization Initiative (FMMI).
 - b. Based on the results of our evaluation, Financial Management systems are
 in substantial compliance with Sections: 1. Federal Financial Management
 Systems Requirements; 2. Applicable Federal Accounting Standards; and
 3. Standard General Ledger at the Transaction Level.



Financial Management System Framework

FCIC/RMA uses USDA's Financial Management Modernization Initiative (FMMI) as the financial system of record and will coordinate with USDA for all planned upgrades to the financial system. USDA will analyze any future upgrades to keep pace with the constant advancements in technology.

Other Management Information, Initiatives, and Issues

Fiscal year 2019 was a challenging year of constant change, which included an extended government shutdown, implementation of the 2018 Farm Bill, major natural disasters, implementation of several new insurance products, and payment of over \$9 billion in indemnities.

Weather is an ongoing uncertainty within the Federal Crop Insurance Program and is the trigger for the majority of crop insurance payments. As disasters hit, the agency looks to provide regulatory relief to producers in impacted areas. For example, this can involve situations where the agency allows additional time to file a notice of loss or extends the date upon which interest attaches to premium. RMA has done a successful job of allowing these flexibilities without jeopardizing program integrity, however, exceptions and flexibilities always pose a risk. RMA's compliance reviews and evaluations play an important role in identifying errors that may have evolved as a result of these flexibilities. The ability to use datamining and data analytics to identify anomalies enhances our oversight capabilities without overburdening producers.

Limitations on Financial Statements

Financial statements have been prepared to report the financial position and results of FCIC/RMA's operations, pursuant to 31 U.S.C 3515(b), which states the requirements of Financial Statements of Agencies. While the statements have been prepared from the books and records of FCIC/RMA in accordance with Generally Accepted Accounting Principles (GAAP) for Federal entities and the formats prescribed by OMB, the statements are in addition to the financial reports used to monitor and control budgetary resources, which are prepared from the same books and records. The statements should be read with the understanding they are for a component of the United States Government, a sovereign entity.

Improper Payments Elimination and Recovery Improvement Act (IPERIA)

RMA uses an OMB-approved statistical sampling methodology to estimate the amount of improper payments in the Federal crop insurance program. FCIC had an improper payment rate of 2.95% in 2019 and 1.81% in 2018. RMA did not exceed the reduction target of 1.80% for 2019, however exceeded the reduction target of 1.95% for 2018.

FINANCIAL STATEMENTS

RISK MANAGEMENT AGENCY FEDERAL CROP INSURANCE CORPORATION BALANCE SHEETS

As of September 30, 2019 and 2018 (in millions)

		2019		2018
Assets				
Intragovernmental				
Fund Balance with Treasury (Note 3)	\$	4,922	\$	4,805
With the Public		200		110
Cash Held Outside Treasury (Note 4) Accounts Receivable, Net (Note 5)		390 2,846		119 242
General Property, Plant and Equipment (Note 6)		13		18
Total Public Assets	-	3,249		379
Total Assets	\$	8,171	\$	5,184
	<u>-'</u>		'	
Liabilities (Note 12) Intragovernmental				
Other Liabilities	\$	2	\$	5
With the Public	Ψ	_	Ψ	J
Accounts Payable (Note 7)		1,523		1,515
Federal Employee Benefits		2		2
Insurance Liabilities (Note 2)				
Estimated Losses on Insurance Claims (Note 8)				
Liability for Unpaid Insurance Claims		1,905		
Liability for Losses on Remaining Coverage		3,010		
Contingent Liabilities (Note 13) Total Estimated Losses on Insurance Claims		<u>8</u> 4,923		6 001
Total Estillated Losses on Insulance Claims		4,923	-	6,091
Unearned Revenue (Note 11)		674		613
Underwriting Gain (Note 10)		3,270		4,235
Other Insurance Liabilities		7	-	
Total Insurance Liabilities		8,874		10,939
Other Liabilities				
Disaster Relief Program Liabilities		501		-
Other Liabilities (Note 9)		6		14
Total Other Liabilities	<u>+</u>	507	<u>+</u>	12 475
Total Liabilities	<u>\$</u>	10,908	<u>\$</u>	12,475
Commitments and Contingencies (Note 13)				
Net Position (Note 15)				
Capital Stock	\$	500	\$	500
Additional Paid-in Capital		38		38
Unexpended Appropriations		97		67
Cumulative Results of Operations		(3,372)		(7,896)
Total Net Position	<u>\$</u>	(2,737)	\$	(7,291)
Total Liabilities and Net Position	<u>\$</u>	8,171	<u>\$</u>	5,184

RISK MANAGEMENT AGENCY FEDERAL CROP INSURANCE CORPORATION STATEMENTS OF NET COST

For the Years Ended September 30, 2019 and 2018 (in millions)

		2019		2018
Program Costs FCIC				
Intragovernmental Gross Costs				
Benefit Program Costs	\$	11	\$	13
Imputed Costs Reimbursable Costs		4 36		17 53
Intragovernmental Costs	\$	51	\$	83
Gross Costs with the Public Indemnities	\$	7,828	\$	4,232
Program Delivery Costs	Ψ	1,564	Ψ	1,530
Other Program Costs		74		71
Total Gross Costs with the Public	\$	9,466	\$	5,833
Less: Earned Revenue from the Public				
Premium Revenue	\$	3,786	\$	3,670
Net (Gain)/Loss on Business Ceded from AIPs		(1,647)		(3,264)
Other Revenue Total Earned Revenue with the Public	<u>_</u>	46		46
Total Earned Revenue with the Public	\$	2,185	\$	452
Net Costs with the Public		7,281		5,381
Net Cost of Operations - FCIC	\$	7,332	\$	5,464
Duanuana Casta Disastan Balist				
Program Costs Disaster Relief				
Gross Costs with the Public	\$	501	\$	-
Less Earned Revenue		-		-
Net Cost of Operations – Disaster Relief	\$	501	\$	
Total Gross Cost	\$	10,018	\$	5,916
Less Total Earned Revenue	\$	2,185	\$	452
Total Net Cost of Operations	\$	7,833	\$	<u>5,464</u>

RISK MANAGEMENT AGENCY FEDERAL CROP INSURANCE CORPORATION STATEMENTS OF CHANGES IN NET POSITION For the Years Ended September 30, 2019 and 2018 (in millions)

		2019		2018
Capital Stock	\$	500	\$	500
Additional Paid-in-Capital	<u>\$</u>	38	\$	38
Unexpended Appropriations Beginning Balance	\$	67	\$	64
Budgetary Financing Sources				
Appropriations Received		17,502		12,047
Appropriations Transferred (Out) Other Adjustments – Returned to Treasury		(7) (5,116)		(5) (5,491)
Appropriations Used Total Unexpended Appropriations	\$	(12,349) 97	\$	(6,548) 67
Cumulative Results of Operations Beginning Balance Budgetary Financing Sources Appropriations Used Transfers without Reimbursement	\$	(7,896) 12,349 4	\$	(9,001) 6,548 4
Other Financing Sources (Non-exchange) Imputed Financing Sources Total Financing Sources Net Cost of Operations Net Change		4 12,357 (7,833) 4,524		17 6,569 (5,464) (1,105)
Cumulative Results of Operations (Note 15)	<u>\$</u>	(3,372)	<u>\$</u>	(7,896)
Net Position	<u>\$</u>	(2,737)	\$	(7,291)

RISK MANAGEMENT AGENCY FEDERAL CROP INSURANCE CORPORATION COMBINED STATEMENTS OF BUDGETARY RESOURCES For the Years Ended September 30, 2019 and 2018 (in millions)

		2019		2018
Budgetary Resources				
Unobligated Balance from Prior Year Budget	\$	582		584
Authority, net Appropriations (Note 16)	'	12,381		6,553
Spending Authority from Offsetting Collections		1,292		3,760
Total Budgetary Resources	\$	14,255	\$	10,897
Status of Budgetary Resources				
New Obligations and Upward Adjustments	\$	13,627	\$	10,315
Unobligated Balance, End of Year				
Apportioned, unexpired accounts		621		578
Unapportioned, unexpired accounts		3		
Expired Unobligated Balance, End of Year		4		4
Unobligated Balance, End of Year		628		582
Total Budgetary Resources	\$	14,255	\$	10,897
Outlays, Net				
Outlays, net	<u>\$</u>	11,995	<u>\$</u>	6,525

NOTES TO THE FINANCIAL STATEMENTS

NOTE 1 – SUMMARY OF SIGNIFICANT ACCOUNTING POLICIES

Basis of Presentation and Accounting

The accompanying financial statements have been prepared to report balance sheet, net cost, changes in net position, and budgetary resources. The financial statements have been prepared in accordance with Generally Accepted Accounting Principles (GAAP). GAAP for Federal financial reporting entities recognizes the Federal Accounting Standards Advisory Board as the standard-setting body. The financial statements are presented in accordance with the Office of Management and Budget (OMB) Circular A-136, Financial Reporting Requirements, which was revised in June 2019.

Accounting transactions are recorded on both an accrual and budgetary basis of accounting. Accrual accounting recognizes revenues when earned and expenses are recognized when incurred, without regard to receipt or payment of cash. Budgetary accounting facilitates compliance with legal constraints and controls over the use of Federal funds.

Three types of years are referred to in this financial report. The financial statements are for fiscal years which run from October 1 to September 30. Crop year refers to the year in which a crop is harvested. Reinsurance year is based on the yearly reinsurance agreements with Approved Insurance Providers (AIPs) and runs from July 1 to June 30. Statistics are maintained for policies, producer paid premium, premium subsidy, total premium, indemnities, loss ratio, and insurance protection on a crop year basis. General ledger transactions include reinsurance year attributes. Multiple reinsurance years are active during each fiscal year.

Fund Balance with Treasury

Fund Balance with Treasury (FBWT) represents the aggregate amount of funds in Federal Crop Insurance Corporation's (FCIC) accounts with Treasury for which FCIC is authorized to make expenditures and pay liabilities. FCIC's FBWT consists of appropriated funds and receipts collected from non-Federal entities.

Cash Held Outside Treasury

Cash Held Outside Treasury (CHOT) consists of amounts funded into escrow accounts for which AIP's indemnity checks have not yet cleared.

Accounts Receivable

Accounts Receivable with the public represents premiums from AIPs due to FCIC for crop insurance written by AIPs and reinsured by FCIC. AIPs are responsible for collecting premium from the producer and paying FCIC, whether or not premium has been collected from the producer. Accounts receivable also includes producers' accounts receivable that represents amounts due from individual producers for interest, overpaid indemnities, and debts which are payable directly to FCIC.

The Accounts Receivable due from AIPs and Accounts Payable due to AIPs on the monthly settlement are listed as gross amounts on the balance sheet.

General Property, Plant, and Equipment

General Property, Plant, and Equipment consist of office furniture, computer equipment, and computer software. Property, plant, and equipment with an acquisition cost of \$25,000 or more; internal use software with an acquisition cost of \$100,000 or more; and an estimated useful life of at least two years is capitalized. Property and equipment with an acquisition cost of less than \$25,000 is expensed when purchased. Property and equipment are depreciated using the straight-line method over useful lives that range from 6 to 10 years. There are no restrictions on the use or convertibility of FCIC's property and equipment.

Accounts Payable

Accounts Payable includes amounts due to AIPs for reimbursement of Administrative and Operating (A&O) expenses associated with delivering the crop insurance program. The Standard Reinsurance Agreement (SRA) provides for reimbursement to the insured companies for program delivery costs. The payments for program delivery costs are due the first month of the following fiscal year.

Pensions and Other Employee Benefits

SFFAS No. 5, *Accounting for Liabilities of the Federal Government*, requires Federal entities to recognize an expense for pensions and other retirement benefits at the time the employee's services are rendered. The purpose of recognizing this expense is to record and report the full cost of each entity's operation. A corresponding revenue, Imputed Financing Sources, is recognized to the extent pension and other retirement benefit expenses exceed the amount paid to the United States Office of Personnel Management.

Classified Activities

Accounting standards allow modification of certain presentations and disclosures, if needed, to prevent the disclosure of classified information.

Net Position

Net position is the residual difference between assets and liabilities and is composed of capital stock, additional paid-in capital, contingency fund, unexpended appropriations, temporary reduction (due to sequestration), and cumulative results of operations. Unexpended appropriations represent the amount of unobligated and unexpended budget authority. Unobligated balances are the amount of appropriations or other authority remaining after deducting the cumulative obligations from the amount available. Cumulative results of operations are the net result of FCIC's operations since inception.

Prevented Planting Supplemental Disaster Program

The Prevented Planting Supplemental Disaster Payments Program was authorized by the Additional Supplemental Appropriations for Disaster Relief Act, 2019 (Disaster Relief Act; P.L. 116-20, June 6, 2019). The law provides supplemental appropriations for multiple USDA programs related to recent natural disasters occurring in calendar years 2018 and 2019 under such terms and conditions as determined by the Secretary. The Secretary assigned RMA to oversee the program. Producers participating in Federal crop insurance who received an indemnity payment for reinsurance year 2019 for prevented planting related to excess moisture/precipitation/rain, flood, cold wet weather, storm surge, tornado, volcanic eruption, hurricane/tropical depression, and cyclone and meet certain eligibility requirements will receive a supplemental payment calculated based on all qualified prevented planting payments received for insured crops. The values used for the factors will be 15 percent for those producers with revenue protection except those who select the harvest price exclusion option and 10 percent for those producers who do not have revenue protection. Of the \$2.305 billion apportioned to the Office of the Secretary in fiscal year 2019, \$540 million was assigned to RMA for the Prevented Planting Supplemental Relief Program.

Apportionment Categories of Obligations Incurred

The Insurance Fund receives a direct apportionment that is apportioned by program (Category B). Fiscal years 2019 and 2018 insurance fund obligations incurred were \$13.1 billion and \$10.2 billion, respectively. For fiscal years 2019 and 2018 the S&E direct appropriation was \$58.4 million and \$74.8 million, respectively. The S&E fund is apportioned by time (Category A). RMA is authorized to annually transfer up to \$7 million in 2019 and \$9 million in 2018 from the FCIC fund to the S&E fund. These funds are available to reimburse expenses incurred for the operations and review of

policies, plans of insurance, and related materials; and to assist the Corporation in maintaining actuarial soundness and financial integrity. In fiscal year 2019, RMA transferred \$7 million and in fiscal year 2018, RMA transferred \$8.3 million. Another \$2.6 million was transferred from other federal agencies in fiscal year 2019 to the S&E fund. S&E fund obligations were \$67.2 million and \$83.2 million, in fiscal year 2019 and 2018, respectively. All S&E funds are subject to sequestration.

The Disaster Relief Fund appropriation for fiscal year 2019 was \$540 million and the obligations incurred were \$501 million.

Changes in Accounting Principle

Federal Accounting Standards Advisory Board (FASAB) issued Statement of Federal Financial Accounting Standard (SFFAS) 51, Insurance Programs, effective for the period beginning after September 30, 2018. SFFAS 51 establishes accounting and financial reporting standards for insurance programs and replaced standards provided in paragraphs 97-121 of SFFAS 5, Accounting for Liabilities of the Federal Government.

The new standard created two categories of liabilities for losses: Liability for Unpaid Insurance Claims and Liability for Losses on Remaining Coverage. Liability for Unpaid Insurance Claims represents claims for adverse events that occurred before the end of the reporting period. Liability for Losses on Remaining Coverage is defined as claims resulting from insured events anticipated to occur after the end of the reporting period through the open arrangement period in excess of related unearned premium.

In prior years, FCIC/RMA recorded a liability for Premium Deficiency Reserve (PDR), which was reported on the balance sheet as part of the Estimated Losses on Insurance Claims. The Liability for Losses on Remaining Coverage replaced the requirement for a Premium Deficiency Reserve. Prior to fiscal year 2019, the calculation of the Estimated Loss on Insurance Claims also included a deduction for losses related to the PDR, which was multiplied by the loss ratio if the loss ratio was less than 1. With the adoption of SFFAS 51, the calculation for Estimated Losses on Insurance Claims was not affected by the PDR. If SFFAS 51 were applied to fiscal year 2018 estimates, the result would have been a decrease of \$165 million in Estimated Loss on Insurance Claims.

NOTE 2 – INSURANCE PROGRAMS

The Federal Crop Insurance Program is considered a short-duration exchange transaction insurance program. The crop insurance policies insure against unexpected declines in yield and/or price due to natural causes. In crop year 2019, there were approximately 1.1 million crop insurance policies totaling approximately \$109 billion insurance protection in force.

The insurance policies are structured as a contract between AIPs and producers, with the FCIC providing reinsurance to AIPs. Crop insurance policies automatically renew each year, unless producers cancel them by a published annual deadline.

Under the reinsurance agreements, AIPs agree to deliver insurance products to eligible entities under certain terms and conditions. The administrative and operating subsidy (A&O) compensates the AIPs for selling and servicing crop insurance policies, including the direct settling of claims. Producers pay a portion of premium and fees to participate in the insurance program benefit payments.

FCIC and AIPs share in underwriting gains or losses. The underwriting risk for the crop insurance program is shared by FCIC and the AIPs. The AIPs generally retain approximately 80 to 85 percent of the premium, and the risk associated with the premium. FCIC provides AIPs stop-loss reinsurance for the risk associated with their retained premium.

The AIPs for fiscal year 2019 are as follows:

- Ace American Insurance Company
- American Agri-Business Insurance Company
- American Agricultural Insurance Company
- CGB Insurance Company
- Church Mutual Insurance Company
- Country Mutual Insurance Company
- Farmers Mutual Hail Insurance Company of Iowa
- Great American Insurance Company
- Guide One Insurance Company
- Hudson Insurance Company
- NAU Country Insurance Company
- Producers Agriculture Insurance Company
- Rural Community Insurance Company
- Stratford Insurance Company
- Technology Insurance Company
- XL Reinsurance America Inc.

The funds within the Federal Crop Insurance Program can be used to pay any authorized expense of the program. The following table lists the type of funds received and the resources used of the program for 2019.

Federal Crop Insurance Program Resource and Resources Used						
Resource	Fiscal Year 2019 (millions)		Uses	Fiscal Year 2019 (millions)		
Producer Premiums Collected	\$	1,246	Obligations for Delivery Costs	\$	1,567	
Producer Fees Collected	\$	43	Obligations for Indemnities	\$	9,315	
Underwriting Loss Collected from AIPs	\$	2	Obligations for Underwriting Gain	\$	2,143	
Appropriations	\$	11,787	Obligations for Initiatives & Other Costs	\$	34	
Appropriations Transfers	\$	(13)				
Unobligated Balance Beginning of Year	\$	578	Unobligated Balance End of Year	\$	584	
Total	\$	13,643	Total	\$	13,643	

In addition to the mandatory FCIC fund, RMA obligated \$67.2 million in S&E funds to administer the Federal Crop Insurance Program in 2019. The Federal Crop Insurance Act requires the total premium, including producer paid premium and premium subsidy, to be established to achieve an overall projected loss ratio of not greater than 1.0 over an extended period of time. The FCIC Act dictates the percentage of subsidized premium. The estimation of expected indemnities is generally based on the observed historical rate of loss often referred to as the 'loss cost' method.

In fiscal year 2019 there were widespread severe flooding and excess moisture conditions in many parts of the nation, causing catastrophic damage to crops. In order to provide relief, RMA deferred collection of any unpaid producer premium without interest, by two months. The total amount of deferred collections was approximately \$2.5 billion.

FCIC collects administrative fees from producers in return for catastrophic risk protection coverage and additional levels coverage. The rates are set by statute. For reinsurance year 2019, the catastrophic risk protection fees were \$300 per crop per county and \$30 for additional levels coverage per crop per county.

FCIC may request the Secretary of Agriculture to provide borrowing authority funds of the Commodity Credit Corporation (CCC) if at any time the amounts in the insurance fund are insufficient to allow FCIC to carry out its duties. Even though the authority exists, FCIC did not request CCC funds in the reporting period. Instead, FCIC uses such sums as are necessary from the U.S. Treasury to cover program costs that are in excess of collections.

FCIC does not have investments.

Use of Estimates

The preparation of financial statements requires management to make estimates and assumptions that affect reported amounts of assets and liabilities and disclosure of contingent assets and liabilities at the date of the financial statements and reported amount of revenues and expenses during the reporting period. Actual results could differ from those estimates.

FCIC financial statements show estimates on the Balance Sheet and Statement of Net Cost on the following line items:

- Balance Sheet
 - Liability for Unpaid Insurance Claims,
 - Liability for Losses on Remaining Coverage,
 - Contingencies,
 - o Unearned Revenue, and
 - Underwriting Gain;
- Statement of Net Cost
 - o Indemnities,
 - Program Delivery Costs,
 - o Premium Revenue,
 - Net (Gain)/Loss on Business Ceded from AIPs, and
 - Other Revenue.

Loss Recognition

The end of the government's fiscal year, on September 30, occurs while many crops are still in the field and subject to ongoing natural risks. This misalignment between the government's fiscal year and the inherent business cycle of the crop insurance program results in significant uncertainty for the end-of-fiscal-year estimates of claims. Estimates can often vary by 20% or more from final results.

Estimates of claims are based on current crop conditions and historical trends for a given crop condition. Therefore, it is assumed the expected claims will be similar to levels observed historically.

The estimate model assumes that there is a relationship between crop yields, harvest prices, and the resulting loss ratios. The indemnity for an individual producer is based on the difference between the producer's actual yield and his/her average yield. Similarly, for revenue plans, the indemnity is based on the difference between the actual harvest price and the "base" price which is the estimated harvest price at the time the crop is planted.

Regression analyses are calculated based on the historic relationships between the crop yields and harvest prices (when necessary) for each crop in each state and the resulting loss ratios in each of those years. The resulting regression coefficients are used in conjunction with the most recent National Agricultural Statistics Service (NASS) forecasts and commodity futures prices to calculate a projected loss ratio for each crop/state combination.

There are uncertainties associated with these assumptions including:

- Actual yields, which may be different than those provided by the NASS estimates;
- Changes in weather patterns close to harvesting dates, which could affect yields but not be reflected in the NASS estimates;
- Commodity prices, which may change from those in the market because of many factors (such as weather, yields, and economic conditions); and
- Significant catastrophic weather events (i.e. hurricanes and freezes) occurring near the balance sheet date, which could affect estimated crop yields and crop prices.

There are uncertainties associated with assumptions used to estimate losses on insurance claims. As a result, the ultimate liability may differ significantly from the recorded estimate. Indemnity costs are paid from premium proceeds, including producer paid premium and premium subsidies. If indemnity costs exceed funds available, additional funds will be requested and apportioned to FCIC.

Revenue and Liabilities Recorded

SFFAS 51 promulgates the recognition and measurement of:

- 1. Revenue and Liability for Unearned Premiums;
- 2. Liability for Unpaid Insurance Claims; and
- 3. Liability for Losses on Remaining Coverage

Revenue and Liability for Unearned Premiums

Premium revenue is comprised of producer paid premium. Producer paid premium is recognized as earned proportionately over each crop's growing season. The portion of producer paid premium not recognized at the conclusion of the fiscal year is classified as Unearned Revenue in the balance sheet.

Liability for Unpaid Insurance Claims

Liability for Unpaid Insurance Claims are claims for adverse events that occurred before the end of the reporting period. Per SFFAS 51, for the claim to be considered incurred, a single event or a series of events must be completed by the end of the reporting period to be considered an adverse event of the period.

The Liability for Unpaid Insurance Claims is comprised of the following:

- Funds in the Escrow accounts to cover payments to producers who have not cashed their indemnity payments
- Claims reported but not paid as of the end of the reporting period
- Incurred but Not Reported (IBNR) is estimated claims from events that have occurred as of the end of the reporting period but have not yet been reported for settlement.

FCIC uses a historical trend analysis based upon the data from the prior years to determine the value of claims incurred for the current reinsurance year as of the financial statement reporting date.

Liability for Losses on Remaining Coverage

The Liability for Losses on Remaining Coverage as of the end of the reporting period represents the estimated amounts to be paid to settle claims for the remaining open arrangement period in excess of losses associated with the related unearned premiums as of the end of the reporting period.

The liability for losses on remaining coverage is the total projected losses less actual losses reported, IBNR, and losses associated with unearned premium.

Underwriting Gain/Loss

Underwriting gain/loss is the AIPs portion of earnings or losses on the insurance book of business due from or to FCIC. A periodic settlement, as stipulated in the SRA, is calculated where results of business written by AIPs are determined and an experience-rated gain or loss on business ceded from AIPs is computed. Payments due to AIPs for

a net gain are paid in the second fiscal year following the reinsurance year. Underwriting losses are paid to FCIC periodically.

Contingencies

Various lawsuits, claims, and proceedings are pending against FCIC. In accordance with SFFAS 5, FCIC records accruals for such contingencies when it is probable that a liability will be incurred, and the amount of the loss can be reasonably estimated. If there is a reasonable possibility that a loss will occur, FCIC discloses the nature of the contingency and an estimate of the possible liability, an estimate of the range of the possible liability, or a statement that such an estimate cannot be made. See Note 13, Commitments and Contingencies, to the financial statements for related disclosures.

NOTE 3 – FUND BALANCE WITH TREASURY

Fund balance with treasury at September 30, 2019 and 2018 consists of:

2019	S&E Fu	-	F	rance und lions)	R	saster elief Ilions)	otal llions)
Obligated not yet disbursed	\$	12	\$	3,748	\$	501	\$ 4,261
Unobligated available		1		581		39	621
Unobligated unavailable		4		36		0	40
Total Fund Balance with Treasury	\$	17	\$	4,365	\$	540	\$ 4,922
2018	S&E Fu		Fu	rance und lions)			otal lions)
Obligated not yet disbursed	\$	14	\$	4,180			\$ 4,194
Unobligated available		1		577			578
Unobligated unavailable		4		29			33
Total Fund Balance with Treasury	\$	19	\$	4,786			\$ 4,805

FCIC and RMA maintain separate accounts for S&E (appropriated), Insurance (revolving), and Disaster Relief (appropriated) funds. The S&E fund is used to pay administrative and operating expenses of RMA. The Insurance fund is used to pay losses, A&O subsidies known as program delivery costs, and other costs authorized in the Act. All funds are currently available to FCIC except for the prior year unobligated balances in the S&E fund and temporarily sequestered amounts in the Insurance fund.

The unobligated unavailable amount includes sequestered funds. In fiscal year 2019, there was \$540 million of appropriations for the Disaster Relief Program and obligations of \$501 million. The Disaster Relief funds are used for supplemental Prevented Planting payments.

NOTE 4 – CASH HELD OUTSIDE TREASURY

Cash held outside of treasury as of September 30, 2019 and 2018 is:

CASH HELD OUTSIDE TREASURY	2019 (millions)	2018 (millions)
Balance	\$ 390	\$ 119

Cash held outside of treasury consist of funds in FCIC escrow accounts. The accounts are used by AIPs to pay producer losses. Accounts fluctuate as payables vary from day to day.



NOTE 5 – ACCOUNTS RECEIVABLE

Accounts receivable and allowance for uncollectible accounts as of September 30, 2019 and 2018 are:

Fiscal Year	Gross Accounts Receivable (millions)	Allowance for Uncollectible Accounts (millions)	Net Accounts Receivable (millions)	
2019	\$ 2,853	\$ (7)	\$ 2,846	
2018	\$ 246	\$ (4)	\$ 242	

Accounts receivable includes premiums from AIPs due to FCIC. AIPs are responsible for collecting premium and paying FCIC whether or not they have received premium from the producer. Also included are amounts due from individual producers for interest, overpaid indemnities, and debts which are payable directly to FCIC. The allowance for uncollectible accounts is based on historical experience. The higher balance in 2019 is mostly due to RMA allowing AIPs to defer uncollected premiums until November 30, 2019. The amount of deferment was approximately \$2.5 billion.

There is approximately \$54.1 million of criminal restitution owed to FCIC. Of this amount, only \$5.1 million is currently included in the gross accounts receivable balance and is monitored by Risk Management Agency (RMA). Most of the \$5.1 million is included in the calculation of the allowance for doubtful accounts. The remaining \$48.9 million, has been removed from the accounts receivable balance and is categorized as Currently Not Collectible per OMB Circular No A-129, Policies for Federal Credit Programs and Non-Tax Receivables. The corresponding cases related to this amount have been turned over to the Department of Justice for monitoring and control of any collections. RMA believes the probability of significant collections for these cases are low.



NOTE 6 – GENERAL PROPERTY, PLANT, AND EQUIPMENT

General Property, Plant, and Equipment as of September 30, 2019 and 2018 is:

2019 (in millions)									
Category	Cost		Accumu Deprecia		Book Value				
Equipment	\$	2	\$	(2)	\$	0			
Internal Use Software		61		(48)		13			
Internal Use Software in Development		0		0		0			
Total	\$	63	\$	(50)	\$	13			
2018 (in millio	ns)							
Category	Cost	t	Accumu Deprecia		Book V	alue			
Equipment	\$	3	\$	(3)	\$	0			
Internal Use Software		57		(42)		15			
Internal Use Software in Development		3		0		3			
Total	\$	63	\$	(45)	\$	18			

FCIC has implemented a new software to replace its reinsurance program systems. In accordance with Statement of Federal Financial Accounting Standards (SFFAS) No. 10, *Accounting for Internal Use Software*, contractor and RMA internal staff costs related to the new system will be amortized over a period of 5 years.

NOTE 7 – ACCOUNTS PAYABLE

Payment of delivery costs is made in October of each fiscal year following the reinsurance year. Therefore, delivery costs are included in the accounts payable line in each fiscal year.

Total accounts payable as of September 30, 2019 and 2018 are:

Accounts Payable	2019 (millions)	2018 (millions)
Delivery Costs	\$ 1,522	\$ 1,515
Other	1	0
Total	\$ 1,523	\$ 1,515

NOTE 8 – ESTIMATED LOSSES ON INSURANCE CLAIMS

The following tables show information for changes in the Estimated Losses on Insurance claims for fiscal year 2019 and fiscal year 2018. Due to the adoption of SFFAS 51, Premium Deficiency Reserve is no longer calculated and reported in fiscal year 2019.

Changes in Estimated Losses on Insurance Claims	019 lions)		018 lions)
Beginning Balance	\$ 6,091	\$	7,908
Claims Expenses	\$ \$ 9,313		6,013
Payments to Settle Claims	\$ (9,001)	\$	(6,052)
Adjustment of Accruals for Estimated			
Losses	\$ \$ (1,480)		(1,778)
Ending Balance	\$ 4,923	\$	6,091

The chart above provides a look forward of the Liability for Estimated Losses on Insurance Claims from the prior year to the current year. The Claims Expenses represents actual claims reported. In fiscal year 2019 the actual claims reported were \$3.3 billion dollars more than fiscal year 2018. This was a result of an increase in prevented planting claims in fiscal year 2019 and higher losses related to reinsurance year 2018. Payments to Settle Claims are the actual payments to producers.

The Adjustment of Accrual for Estimated Losses is the reversal of the prior year accrual combined with the current year accrual for estimated losses. The indemnity projection is based on two major factors: losses due to a shortfall in yield and changes in commodity prices impacting revenue plans. The principal data source for yield projections is the NASS Crop Production report. The NASS Crop Production report is considered to represent USDA's official perspective on the current state of agricultural production. It is based on a survey of growers along with inspections of randomly selected sections of farms. Although the NASS Crop Production report is scrutinized by multiple sources, it is still an estimate and is subject to some uncertainty.

The revenue plans of insurance base their indemnities on the futures prices for specific contracts and exchanges. The best prediction of the final price for the futures contract is the most current price of the relevant commodities exchange. At the time the indemnity projection is made, up-to-date futures prices are taken from multiple exchanges' web sites. Again, this is subject to uncertainty due to fluctuations in markets.

NOTE 9 – OTHER LIABILITIES

Other Current Liabilities as of September 30, 2019 and 2018 consist of:

Other Liabilities, Federal and Non- Federal	2019 (millions)		2018 (millio	
Intragovernmental:				
Other Accrued Liabilities, Federal	\$	2	\$	5
With the Public:				
Estimated Delivery Costs				5
Annual Leave Liability		4		5
Accrued Payroll and Benefits		2		2
Other Accrued Liabilities				2
Total Other Liabilities, with the Public	\$	6	\$	14
Total Other Liabilities	\$	8	\$	19

Beginning in fiscal year 2019 Estimated Delivery Costs and Other Accrued Liabilities are reported as Other Insurance Liabilities under Insurance Liabilities (Note 2).

NOTE 10 – UNDERWRITING GAIN

The liability for underwriting gain as of September 30, 2019 and 2018 is:

Underwriting Gain	2019 (millions)	2018 (millions)		
Current Year Estimated Gains	\$ 1,143	\$ 1,638		
Actual Underwriting Gains	2,127	2,597		
Total Underwriting Gain Liability	\$ 3,270	\$ 4,235		

The Underwriting Gain Liability for fiscal year 2018 includes amounts for reinsurance year 2018 and 2017. The estimated reinsurance year 2018 underwriting gain was \$1,638 million and was based on an estimated loss ratio of .85. The reinsurance year 2017 actual Underwriting Gain of \$2,597 million was based on an actual overall loss ratio of .55 and was paid in fiscal year 2019.

At the end of fiscal year 2019, the Underwriting Gain Liability includes amounts for reinsurance years 2018 and 2019. The estimated reinsurance year 2019 underwriting gain was \$1,143 million and was based on a loss ratio of .92. The actual reinsurance year 2018 Underwriting Gain of \$2,127 million was based on an actual overall loss ratio of .73 and will be paid in fiscal year 2020.

NOTE 11 – UNEARNED REVENUE

Unearned revenue at September 30, 2019 and 2018 is:

Unearned Revenue	2019 (millions)	2018 (millions)
Total Unearned Revenue	\$ 674	\$ 613

Premium revenue is comprised of producer paid premium. Producer paid premium is recognized as earned proportionately over each crop's growing season. The portion of producer paid premium not recognized at the conclusion of the fiscal year is classified as Unearned Revenue in the balance sheet.

NOTE 12 – LIABILITIES NOT COVERED BY BUDGETARY RESOURCES

Liabilities not covered by budgetary resources at September 30, 2019 and 2018 are:

Liabilities	 19 lions)	 18 lions)
Estimated Losses on Insurance Claims	\$ 4,491	\$ 5,972
Underwriting Gain	1,143	1,638
Unfunded Leave	3	4
FECA	2	2
Total Liabilities Not Covered by Budgetary Resources	\$ 5,639	\$ 7,616
Total Liabilities Covered by Budgetary Resources	\$ 4,595	\$ 4,246
Total Liabilities Not Requiring Budgetary Resources	\$ 674	\$ 613
Total Liabilities	\$ 10,908	\$ 12,475

Estimated losses on insurance claims liabilities not covered by budgetary resources were approximately \$6 billion as of September 30, 2018, and \$4.5 billion as of September 30, 2019. Reported unpaid claims that are funded by budgetary resources are excluded from estimated losses on insurance claims. Since FCIC is funded by "such sums as necessary," liabilities related to losses are usually funded in the year they will be disbursed.

Underwriting gains are paid two fiscal years after the end of the reinsurance year. Fiscal year 2019 underwriting gain liability of \$3.3 billion includes both 2019 and 2018

reinsurance years. However, only reinsurance year 2018 is funded as of September 30, 2019.

For fiscal years 2019 and 2018, Federal Employees Compensation Act (FECA) liability is \$2 million for both years. Included are Intragovernmental Other Liabilities of approximately \$.2 million for fiscal year 2019 and \$.4 million for fiscal year 2018 for an unfunded FECA liability. Unfunded annual leave is also a liability not covered by budgetary resources. Annual leave is accrued as it is incurred, and the accrual is reduced as it is taken. The balances in the accrued annual leave account were adjusted to reflect current pay rates and annual leave balances.

This note has been updated to include a separate line for liabilities not requiring budgetary resources which includes Unearned Revenue.

NOTE 13 – COMMITMENTS AND CONTINGENCIES

FCIC is a defendant in litigation cases arising during the normal course of business. To defend its policies and procedures FCIC may pay litigation expenses and judgments over and above the indemnities found in the SRA for AIPs. For this reason, FCIC is consulted and approves significant decisions in the litigation process. After consultation with legal counsel, management believes that none of these items, other than those noted herein, are expected to have a materially adverse effect on FCIC's financial statements.

A contingency is considered probable when the chance of the future confirming event or events occurring is likely to occur. FCIC has two ongoing cases in which legal counsel believes the chances of unfavorable outcome is likely. Payment for these cases have been deemed probable for an estimated amount of \$8 million. FCIC has recognized a liability in the financial statements for \$8 million but will continue to contest certain aspects of these cases.



NOTE 14 – UNDELIVERED ORDERS AT THE END OF THE PERIOD

Undelivered Orders as of September 30, 2019 and 2018 are:

	2019 (million		2018 (million				
Undelivered Orders, Federal	\$	43	\$	44			
Undelivered Orders, Non-Federal		13		24			
Total Undelivered Orders	\$	56	\$	68			

Undelivered Orders are goods and services obligated but not received as of the end of the fiscal year.

NOTE 15 - NET POSITION - STATEMENT OF CHANGES IN NET POSITION

Net position is the difference between assets and liabilities of an agency as of the financial statement date. Net position consists of cumulative results of operations and unexpended appropriations. The Cumulative Results of Operations is the net difference between expenses, net appropriations, revenue, and transfers from the inception of the program.

The beginning balance of Cumulative Result of Operations in fiscal year 2019 was \$1.1 billion lower than fiscal year 2018 due to normal program variability. The Cumulative Results of Operations at the end of fiscal year 2019 was (\$3.3) billion.

Unexpended appropriations consist of appropriations received less appropriations used or returned to Treasury. The amount of appropriations used was \$5.8 billion more in fiscal year 2019 than fiscal year 2018. FCIC returned \$5.1 billion to Treasury in fiscal year 2019, compared to \$5.5 billion in fiscal year 2018.

Capital Stock

Section 1504 (a) of the Act authorizes capital stock of \$500 million subscribed by the United States and issued to the Secretary of the Treasury. There has been no change in the capital stock issued since August 15, 1985.

NOTE 16 – STATEMENT OF BUDGETARY RESOURCES

Budgetary Resources/Appropriations as of September 30, 2019 and 2018 are:

Budgetary Resources/ Appropriations	2019 (millions)	2018 (millions)
Appropriations Received Program Fund	\$ 16,904	\$ 11,973
Appropriations Received S&E Fund	58	75
Appropriations Received for Disaster		
Relief Program	540	0
Return to Treasury	(5,116)	(5,490)
Other	(5)	(5)
Appropriations	\$ 12,381	\$ 6,553

FCIC receives a permanent indefinite appropriation for the Insurance Fund each fiscal year for premium subsidy, reinsurance administrative and operating reimbursement expense, and other programs specified in the Act. At the end of the fiscal year FCIC returns unobligated balances to Treasury.

Net adjustments to unobligated balance brought forward, October 1 totaling \$4 million in fiscal year 2019 and \$4 million in fiscal year 2018 includes downward adjustments from prior year obligations and cancelled authority.



NOTE 17 – DIFFERENCES BETWEEN THE SBR AND BUDGET OF THE U.S. GOVERNMENT

Fiscal Year 2018 Statement of Budgetary Resources v. President's Budget (in millions)									
	Account	Budgetary Resources		Obligations Incurred		_		Net (Outlays
Statement of Bud	dgetary Resources:								
	Insurance Fund	\$	10,809	\$	10,231	\$	6,445		
	S&E		88		84		80		
	Total	\$	10,897	\$	10,315	\$	6,525		
Reconciling Item	<u>s:</u>								
Expired Accounts			(5)		(1)		0		
Rounding Differe	nce		0		0		0		
	Total	\$	(5)	\$	(1)	\$	0		
Budget of the United States Government		\$	10,892	\$	10,314	\$	6,525		

FCIC's Statement of Budgetary Resources serves as a tool to link budget execution data to information reported in the "actual" column of the Program and Financing Schedules in the Appendix of the Budget of the United States Government (referred to as the President's Budget) as well as information reported in the Report on Budget Execution and Budgetary Resources (SF-133). The permanent indefinite appropriation for the crop insurance program is used to cover premium subsidy, delivery expenses, losses in excess of premiums, and initiatives. Some reporting differences do exist between comparable amounts in the Statement of Budgetary Resources (SBR), the President's Budget, and the SF-133. The table above is a comparison of the fiscal year 2018 Statement of Budgetary Resources, and the President's Budget. The comparison between the fiscal year 2019 Statement of Budgetary Resources and the fiscal year 2019 actual numbers presented in the fiscal year 2021 Budget cannot be performed as the fiscal year 2021 Budget is not yet available. The fiscal year 2021 Budget is expected to be published in February 2020 and will be available from the Government Printing Office.

NOTE 18 – RECONCILIATION OF NET COSTS TO NET OUTLAYS

The Reconciliation of Net Costs to Net Outlays explains the relationship between the entity's net outlays on a budgetary basis and the net cost of operations during the reporting period. Budgetary and financial accounting information differ. Budgetary accounting is used for planning and control purposes and relates to both the receipt and use of cash, as well as reporting the federal deficit. Financial accounting is intended to provide a picture of the government's financial operations and financial position. It presents information on an accrual basis. The accrual basis includes information about costs arising from the consumption of assets and the incurrence of liabilities. The reconciliation of net outlays, presented on a budgetary basis, and the net cost, presented on an accrual basis, provides an explanation of the relationship between budgetary and financial accounting information. The reconciliation serves not only to identify costs paid for in the past and those that will be paid in the future, but also to assure integrity between budgetary and financial accounting. The schedule on the follow page illustrates this reconciliation by listing the key differences between net cost and net outlays.

The reconciliation contains both intra-governmental and activity with the public, however the intra-governmental amounts are immaterial to total cost.

The \$2.60 billion difference in fiscal year 2019 Accounts Receivable relates to the deferment of collections of premiums. In fiscal year 2019 there was widespread severe flooding and excess moisture conditions in many parts of the nation causing catastrophic damage to crops. In order to provide relief, RMA deferred collection of any unpaid producer premium without interest by two months.

The total \$1.56 billion decrease in liabilities in fiscal year 2019 relate to (1) higher liabilities for underwriting gains in fiscal year 2018; and (2) lower liabilities of estimated losses on insurance claims in fiscal year 2019. The widespread severe flooding and excess moisture conditions resulted in more reinsurance year 2019 loss claims reported and paid in the current year.

Reconciliation of Net Cost to Net Outlays	_	019 illions)	2018 (millions)		
Not Cook	•				
Net Cost	\$	7,833	\$	5464	
Components of Net Cost that are Not Part of Net Outlays					
Property, plant, and equipment depreciation	\$	(6)	\$	(7)	
Other		2			
Increases(decreases) in Assets					
Accounts receivable		2,604		(63)	
(Increases)decreases in Liabilities					
Accounts payable		(8)		(41)	
Insurance and guarantee program liabilities		(2,901)		(2,577)	
Other liabilities		4,475		3,759	
Other Financing Sources					
Federal employee retirement benefits costs paid by					
Office of Personnel Management (OPM) and imputed		(4)		(17)	
agency					
Total Components of Net Cost that are Not	\$	4,162	\$	1,054	
Part of Net Outlays		•		·	
Components of Net Outlays that are Not Part of Net Cost					
Acquisition of capital assets	\$	0	\$	7	
Total components of Net Outlays that are not part of Net Cost	\$	0	\$	7	
Net cost					
Net Outlays	\$	11,995	\$	6,525	
Related amounts of the Statement of Budgetary Resources					
Outlays, gross	\$	13,288	\$	10,286	
Actual offsetting collections		(1,293)		(3,761)	
Net Outlays	\$	11,995	\$	6,525	

NOTE 19 – INTER-ENTITY COSTS

Goods and services are received from other federal agencies at no cost or at a cost less than the full cost to the providing federal entity. Consistent with accounting standards, certain costs of the providing entity that are not fully reimbursed are recognized as imputed cost in the Statement of Net Cost and are offset by imputed revenue in the Statement of Changes in Net Position. Such imputed costs and revenues relate to business-type activities, employee benefits, and claims to be settled by the Treasury Judgment Fund. However, unreimbursed costs of goods and services other than those identified above are not included in our financial statements. For fiscal year 2019, RMA recognized \$4 million of imputed costs associated with accrued pension and post-retirement benefit expense.



REQUIRED SUPPLEMENTARY STEWARDSHIP INFORMATION (UNAUDITED)

Risk Management Education Partnerships

Prior to fiscal year 2019, FCIC provided education and training on crop insurance programs and risk management strategies to agricultural producers and ranchers. Requests for Application (RFA) solicitations for partners were announced on Grants.gov. Effective with The Agriculture Improvement Act of 2018 (the 2018 Farm Bill), funds previously used for this program were transferred to the National Institute of Food and Agriculture (NIFA).

In fiscal year 2018 and before, RFAs were announced for Crop Insurance in Targeted States Program and the Risk Management Education Partnership Program. Partnerships with qualified applicants provide education, outreach assistance and related tools and information on crop insurance programs and risk management strategies. Awards were given on a competitive basis and awarded for a one-year term. Awardees demonstrated non-financial benefits and agreed to substantial involvement by FCIC in the project. Funding was authorized in section 522 and 524 of the Act.

Partnerships were established with the private industry and these organizations worked with Women, Hispanics, African Americans, Asian Americans, Native Americans, Immigrants, Military Veterans, Organic Crops, Beginning Producers, Specialty Crop Producers & Ranchers, New Markets, Livestock Farmers, Limited Resource, Retiring-Transitioning, Strikeforce, Socially Disadvantaged, Sustainable Producers, Traditional, Value-Added and Small Farms & Ranches.

Education efforts were improved by expanding State and Regional education partnerships; encouraging the development of information and technology-based decision aids; facilitating local crop insurance education and risk management training workshops throughout the nation through cooperative agreements with educational institutions, community-based outreach organizations, and other qualified entities.

Summary of RME Initiatives Since Fiscal Year 2013	2018		2017		2016		2015		2014	
RME obligations (millions)	\$	6	\$	10	\$	9	\$	7	\$	9
Number of producers attending RME sessions	135,7	789	113	3,948	120	,859	109	9,276	155,0)27*

^{*2014} number was higher due to increased outreach associated with the rollout of the Farm Bill.

In fiscal year 2018, FCIC awarded 56 cooperative agreements for \$6.1 million for the delivery of training to U.S. farmers and ranchers in managing production, marketing, financial, legal, and human risk. The program gave priority to educating producers of

crops currently not insured under Federal crop insurance, specialty crops, and underserved commodities, including livestock and forage; and provided collaborative partnerships to develop and deliver crop insurance education and other risk management training.

Targeted States

In fiscal year 2018, FCIC awarded 24 cooperative agreements for \$4.7 million in underserved states for crop insurance education to producers under the Crop Insurance in Targeted States Program. The Act directed FCIC to increase crop insurance education in certain areas of the country that had been historically underserved by the Federal crop insurance program. The Secretary determined that seventeen states met the underserved criteria. These states are Alaska, Connecticut, Delaware, Hawaii, Maine, Maryland, Massachusetts, Nevada, New Hampshire, New Jersey, New York, Pennsylvania, Rhode Island, Utah, Vermont, West Virginia, and Wyoming.



OTHER INFORMATION (UNAUDITED)

PAYMENT INTEGRITY

Since fiscal year 2000, agencies have reported efforts to reduce improper payments. The Improper Payments Information Act of 2002 (IPIA), the Improper Payments Elimination and Recovery Act of 2010 (IPERA) and the Improper Payments Elimination and Recovery Improvement Act of 2012 (IPERIA), require that executive agencies identify programs that may be susceptible to significant improper payments, estimate the annual amount of improper payments, and submit those estimates to Congress. A program with significant improper payments (a high-risk program) has both a 1.5 percent improper payment rate of the total program outlays and at least \$10 million in improper payments or exceeds \$100 million dollars in improper payments. Implementing guidance for IPERIA is located in OMB Circular A-123, Management's Responsibility for Enterprise Risk Management and Internal Control, Appendix C, Requirements for Effective Estimation and Remediation of Improper Payments. RMA is identified by USDA as susceptible to significant improper payments (a high-risk program). In fiscal year 2019 and 2018, FCIC had an improper payment rate of 2.95% and 1.81% respectively. RMA did not exceed the reduction target of 1.80% for 2019: however, exceeded the reduction target of 1.95% for 2018. The reduction target for 2020 is 2.89%.

For fiscal years 2017 and prior, RMA was identified by USDA as a high-priority program. A high-priority program is a program that has \$750 million in estimated improper payments in one year. A program that is identified as high-priority in one year, but in subsequent years reports an improper payment estimate below \$750 million can be taken off this list. RMA was below this threshold for the last four consecutive reporting years. Since October 2017, RMA has been removed from the annual high-priority improper payment reporting.

More detailed information on improper payments and data reported in prior audit report can be found at https://paymentaccuracy.gov/.

Sampling and Estimation

RMA uses a statistically valid estimate of the improper payment rate and of the dollar amount of improper payments for FCIC. The improper payment reviews include all payment categories (premium subsidies, A&O subsidies, and indemnity payments) and consider how an improper payment can occur. A simple random sample is used to select the policies for review.

For fiscal year 2017 and beyond, OMB has approved RMA's statistically valid sampling methodology. Sampling period for fiscal year 2019 is reinsurance year 2017, which is

based on the yearly reinsurance agreements in effect with AIPs for the period July 2016 to June 2017.

Improper Payment Reporting

RMA's most recent IPERIA data is for fiscal year 2019, examining reinsurance year 2017 data. Table 1 shows the sampling and estimation results by reinsurance year for the FCIC Program Fund.

Table 1: Payment Integrity Outlook (\$ in millions) — by reinsurance year (RY)

FCIC Program Fund	RY 2015	RY 2016	RY 2017	RY 2018 EST
Outlays \$	9,162	10,170	9582	7,125
Properly Paid %	98.04%	98.19%	97.05%	
Improper Payment (IP) %	1.96%	1.81%	2.95%	2.89%
Properly Paid \$	8,982	9,986	9,300	
IP\$	180	184	282	206
Overpayment \$	168	154	266	
Underpayment \$	12	30	16	

Table 2 provides information on the estimated amount of improper payments made directly by the Government and the amount of improper payments made by recipients of Federal money.

Table 2: Improper Payment Additional Breakdown (\$ in millions)

Reinsurance Year 2017 Reported in Fiscal Year 2019					
Program Federal Recipients of Government Federal Money					
FCIC Program Fund \$ 0 \$ 282					

Table 3 provides the breakdown of FCIC Program Fund overpayment and underpayment dollars for reinsurance year 2017.

Table 3: Type of Improper Payment (\$ in millions)

Reinsurance Year 2017 Reported in Fiscal Year 2019						
FCIC Program Fund	Over	payments \$	Underpayments \$			
Inability to Authenticate Eligibility						
Inability to Access Data	\$	88	\$	5		
Administrative or Process Error made by Other Party		178		11		
TOTAL	\$	266	\$	16		

Improper Payment Corrective Actions

RMA has developed Corrective Action Plans that includes the following actions taken to recover and prevent future improper payments:



Inability to Authenticate Eligibility: Inability to Access Data

Corrective Actions:

Errors were found in the producer's Actual Production History (APH) because AIPs and producers were inconsistently interpreting FCIC guidance. The Basic Provisions of Insurance (BPOI) require producers to support their production certification when selected for APH Review, and The Crop Insurance Handbook (CIH) outlines the required consequences when AIPs identify errors during APH audits. When AIPs conducted APH audits, they did not identify APH errors consistently and selected varying consequences to address the errors.

To address inconsistencies associated with the APH Review process, RMA issued Manager's Bulletin MGR-2019-0005 which clarifies procedures for conducting APH Audits and outlines corrective action (i.e. assigned yields) when errors are found.

Administrative or Process Error Made by Other Party

Corrective Actions:

Numerous natural disasters occurred in RY2017 which had a direct impact on the AIPs' processing of claims for the Federal Crop Insurance Program. AIPs processed more claims within tight timeframes which increased the opportunity for administrative errors. In addition, more improper payments were found in the lower dollar policies. The AIPs may be concentrating efforts on ensuring high dollar policies are accurate and scrutinizing the low dollar policies less. Over half the administrative or process errors were found on the application. These errors included, but were not limited to contract selections that were requested by the policyholder and not applied to the policy, contract selections that were applied to the policy and did not meet the minimum requirements, signature issues, etc.

Based on the results of the IPERIA review, RMA expanded its review of applications and claims at several AIPs to determine whether the AIPs have sufficient controls in place to process applications and claims correctly, particularly during a natural disaster. Some of the expanded reviews deal with the application process (contract selections/endorsements/options). RMA will also perform random reviews of low dollar policies to ensure AIPs are monitoring low dollar, and not just high dollar, policies.

Internal Control over Improper Payments

Table 4 shows RMA has implemented internal controls to prevent improper payments, but there is room for improvement. RMA has communicated updated policies and guidance to staff. Managers built an atmosphere in which reducing improper payments is a top priority. RMA established accountability through performance standards, examined root causes of error, developed appropriate corrective actions, and engaged critical stakeholders through communication and educational efforts.

Table 4: Status of Internal Controls for Federal Crop Insurance Program Payments

Internal Control Standards	FCIC Program Fund
Control Environment	3
Risk Assessment	3
Control Activities	3
Information and Communication	3
Monitoring	3

- 4 = Sufficient controls are in place to prevent Improper Payments (IP)
- 3 = Controls are in place to prevent IPs but there is room for improvement
- 2 = Minimal controls are in place to prevent IPs
- 1 = Controls are not in place to prevent IPs

Accountability

RMA senior accountable officials' annual performance plans are tied to USDA's Strategic Goal Objective 2.1: Provide an Effective Financial Safety Net for Farmers and Ranchers to Sustain Economically Viable Agricultural Production and Support Rural Jobs and Economic Growth. RMA incorporated standards in fiscal year 2019 annual performance plans to ensure compliance personnel conduct IPERIA reviews to measure the Federal Crop Insurance Program (FCIP) improper payment error rate and perform data mining reviews to identify, reduce, and collect improper payments. RMA Regional Compliance Offices (RCOs) conducted IPERIA reviews between April 2018 – March 2019 using statistical sampling and data mining reports.

Agency Information Systems and Other Infrastructure

One of RMA's primary tools for assessing AIPs' compliance with all crop insurance program requirements is the AIP Performance Review (APR). During fiscal year 2019, RMA completed APRs of five AIPs to evaluate their internal controls to identify and address program vulnerabilities.

Barriers

RMA is not subject to any critical statutory or regulatory barriers to reducing improper payments.

Recapture of Improper Payments Reporting

In fiscal year 2019, USDA required all programs over \$1 million in annual expenditures to perform payment recapture audits. The following table highlights the payment recapture activities completed by RMA in fiscal year 2019.

Table 5: Overpayments Recaptured through Payment Recapture Audits (\$ in millions)

	Overpayments Recaptured through Payment Recapture Audits - Other					
Fiscal Year	Amount Amount Recapture Rate					
2019	\$12.03	\$9.86	81.99%			

Overpayments Recaptured through Payment Recapture Audits - Other				
Fiscal Recapture Rate Target				
2020	100%			
2021	100%			

The following table shows the amount recaptured and disposition of those funds.

Table 6: Disposition of Funds Recaptured Through Payment Recapture Audit Programs (\$ in millions)

Fiscal Year 2019							
Amount Type of Original							
Program	Program Recovered Payment Purpose						
FCIC Program Fund	\$	9.86	Crop Insurance	\$	9.86		

Any overpayments recovered will be returned to the Federal Crop Insurance Program Fund to be used for its original purpose.

The following table presents the aging of outstanding overpayments identified in the payment recapture audits.

Table 7: Aging of Outstanding Overpayments Identified in the Payment Recapture Audits (\$ in millions)

Program	Type of Payment	Amount Outstanding (0-6 months)	Amount Outstanding (6 months to 1 year)	Amount Outstanding (over 1 year)	Amount Determined to not be collectable
FCIC Program Fund	Crop Insurance	\$ 3.93	\$.34	\$ 1.10	\$ 0

The table identifies amounts not yet collected as of 3rd quarter fiscal year 2019.

Reduction of Improper Payments with the Do Not Pay Initiative (DNP)

RMA has incorporated the Do Not Pay (DNP) databases as listed below.

- RMA has integrated Social Security Administrator's full death file into its system
 to verify insurance policies received from AIPs prior to acceptance. Once crop
 insurance is awarded, any subsequent payments for indemnities are required
 regardless of DNP matches. Most of the award verification process is performed
 by the AIPs, not RMA.
- RMA verifies the AIPs registration in System for Award Management (SAM) and checks AIPs in the DNP website before the SRA is approved.
- RMA payments for reinsurance funds to a payee other than AIPs (e.g., refund of overpaid debt to a producer) are reviewed against the death master file through the DNP working system on a pre-payment basis.
- Risk Management Education Cooperative Agreements are awarded annually with a one-year period of performance. Before awarding the agreement, RMA staff reviews SAM for Exclusion Records (referred to in IPERIA as Excluded Parties List System/EPLS) Public & Restricted [General Services Administration] and the Federal Awardee Performance and Integrity Information System (FAPIIS) through SAM.

FRAUD REDUCTION REPORT

As required under the Fraud Reduction and Data Analytics Act of 2015, RMA is reporting on its efforts to reduce fraud. RMA has developed policies and procedures to identify fraud risks (i.e., program vulnerability reporting tool, data analytics, and hotlines) and determine appropriate responses. FPAC Business Center staff documents and assesses the internal controls related to financial reporting each year. The results of the assessments are communicated to USDA's OCFO staff.

FPAC Business Center conducts annual Risk Assessments under the OMB Circular, A-123 review process. The A-123 Risk Assessment identifies overall program assessment. The A-123, Appendix A risk assessments specifically identifies risks that impact financial statement accounts and disclosures for each of the business cycles and the related computer controls. RMA provides an annual Statement of Assurance for FMFIA and FFMIA.

RMA has also taken steps to follow guidance on establishing and reporting entity level controls associated with Enterprise Risk Management.

Additionally, RMA's Compliance Office is responsible for assessing program vulnerability, fraud, and abuse; investigating alleged/indicated instances of fraud and abuse; and recommending changes in policies, procedures, and agreements within the Federal Crop Insurance Program. The Compliance Office conducts operational reviews of the AIPs on a triennial basis to analyze and assess the AIP's compliance with the reinsurance agreements. RMA utilizes data mining to identify anomalous crop insurance records requiring additional scrutiny.

RMA Compliance is also responsible for reviewing all reports of suspected fraud or abuse referred by the USDA, Office of Inspector General, Farm Service Agency, AIPs, and the public. RMA has a Special Investigations Staff (SIS) within the Compliance Office that investigates complex, high-profile cases of alleged fraud, waste, and abuse.

SIS works in conjunction with the Office of Inspector General (OIG), RMA Compliance Offices, and the Farm Service Agency when conducting its investigations. If a case of fraud is substantiated, SIS investigators work with the OIG to investigate and prepare the case for referral for criminal prosecution or Federal civil action. SIS also refers cases to the RMA Administrator for disqualification, civil fine, suspension, and debarment.

REDUCE THE FOOTPRINT

RMA does not own buildings or real property but leases all of its office space. RMA's management utilizes the Reduce the Footprint policy by consolidating regional and compliance offices at existing locations into USDA offices, if space is available.

In fiscal years 2018 and 2019, no consolidation of office space occurred. The consolidations that were originally planned for fiscal year 2019 are scheduled to be completed as noted below.

- Spokane, WA Regional Office into a Spokane area Federal lease that combines several USDA and other government agencies into one location (scheduled completion 2nd quarter fiscal year 2020)
- St. Paul, MN Regional Office and Eagan, MN Compliance Office into one colocated RMA Minneapolis/St. Paul area office (scheduled completion fiscal year 2021)

RMA maintains a real estate inventory database. RMA continues to evaluate offices as leases expire with the goal of saving space and co-locating wherever possible.

The following summarizes the square footage and total annual costs for RMA leases. All RMA leases are full-service leases with no operation and maintenance costs.

Square Footage (in thousands)	Fiscal Year 2015 Baseline	Fiscal Year 2018	Change in Square Footage
RMA GSA Lease Assignments	119	123	(4)
RMA Leases	16	12	4
Total	135	135	0

Lease Costs (in thousands)	Fiscal Year 2015 Baseline	Fiscal Year 2018	Change in Lease Costs
RMA GSA Lease Assignments	\$2,848	\$ 2,710	\$ 138
RMA Leases	\$250	185	\$ 65
Total	\$3,098	\$ 2,895	\$ 203

SUMMARY OF FINANCIAL STATEMENT AUDIT AND MANAGEMENT ASSURANCES

FCIC is required to undergo an annual independent audit of its financial statements. In addition, FCIC is required to conduct annual assessments of internal controls over financial reporting and compliance with laws and regulations. The following tables list the results of the audit and assessments.

Table 1:

Summary of Financial Statement Audit							
Audit Opinion	Unmodified						
Restatement	No						
Material Weaknesses	Beginning Balance	New	Resolved	Consolidated	Ending Balance		
Total Material Weaknesses	1	0	1	0	0		

Table 2:

SUMMARY OF MANAGEMENT ASSURANCES							
Effectiveness of Internal Control over Financial Reporting (FMFIA Section 2)							
Statement of Assurance Unmodified							
Material Weaknesses	Beginning Resolved Consolidated Ending Balance						
Total Material Weaknesses	0	0	0	0	0		
Effectiveness of Internal Co	ontrol over	Operat	ions (FMF	IA Section 2)			
Statement of Assurance	Unmodified						
Material Weaknesses	Beginning New Resolved Consolidated Ending Balance						
N/A	0	0	0	0	0		
Total Material Weaknesses	0	0	0	0	0		

Conformance with Federal Financial Management System Requirements (FMFIA Section 4)									
Statement of Assurance	Federal systems conform								
Non-conformances	Beginning Balance	New	Resolve	ed	Consolidated	Ending Balance			
N/A	0	0	0		0	0			
Total Non-conformances	0	0	0		0	0			
Compliance with Section 803(a) of the Federal Financial Management Improvement Act									
	- A	Agency		Auditor					
Federal Financial Management System requirements	Complian	Compliance noted		Compliance noted					
Applicable Federal Accounting Standards	Complian	Compliance noted			Compliance noted				
3. USSGL at Transaction Level	Complian	Compliance noted		Compliance noted					



Learn more about USDA OIG

Visit our website: www.usda.gov/oig Follow us on Twitter: @OIGUSDA

How to Report Suspected Wrongdoing in USDA Programs

Fraud, Waste, and Abuse

File complaint online: www.usda.gov/oig/hotline.htm

Monday–Friday, 9:00 a.m.– 3:00 p.m. ET In Washington, DC 202-690-1622 Outside DC 800-424-9121 TDD (Call Collect) 202-690-1202

Bribery / Assault 202-720-7257 (24 hours)



In accordance with Federal civil rights law and U.S. Department of Agriculture (USDA) civil rights regulations and policies, the USDA, its Agencies, offices, and employees, and institutions participating in or administering USDA programs are prohibited from discriminating based on race, color, national origin, religion, sex, gender identity (including gender expression), sexual orientation, disability, age, marital status, family/parental status, income derived from a public assistance program, political beliefs, or reprisal or retaliation for prior civil rights activity, in any program or activity conducted or funded by USDA (not all bases apply to all programs). Remedies and complaint filing deadlines vary by program or incident.

Persons with disabilities who require alternative means of communication for program information (e.g., Braille, large print, audiotape, American Sign Language, etc.) should contact the responsible Agency or USDA's TARGET Center at (202) 720-2600 (voice and TTY) or contact USDA through the Federal

Relay Service at (800) 877-8339. Additionally, program information may be made available in languages other than English.

To file a program discrimination complaint, complete the USDA Program Discrimination Complaint Form, AD-3027, found online at How to File a Program Discrimination Complaint and at any USDA office or write a letter addressed to USDA and provide in the letter all of the information requested in the form. To request a copy of the complaint form, call (866) 632-9992. Submit your completed form or letter to USDA by: (1) mail: U.S. Department of Agriculture, Office of the Assistant Secretary for Civil Rights, 1400 Independence Avenue, SW, Washington, D.C. 20250-9410; (2) fax: (202) 690-7442; or (3) email: program.intake@usda.gov.

USDA is an equal opportunity provider, employer, and lender.

All photographs on the front and back covers are from USDA's Flickr site and are in the public domain. They do not depict any particular audit or investigation.